

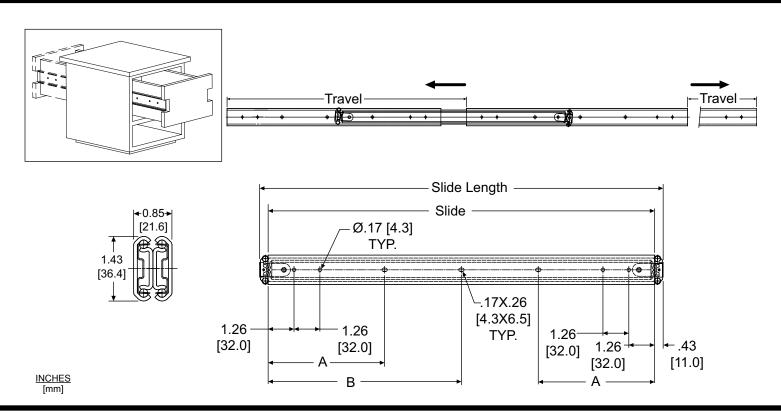
MODEL 0363

Two-Way Travel Slide Full Extension Up to 100 lb. [45 kg.] Load Capacity** Applications: Kitchen islands, pass-through shelves, and medical carts. Use Model 0363 wherever full access is needed from both sides of the installation. This product is covered by U.S. and various foreign patents issued and/or pending.

0363 QUICK REFERENCE

Full Extension Two-Way Travel Even Lengths: 12"-24", 28" and 32" Load Rating: Up to 100 lbs [45 kg.]

Height: 1.43" [36.4] Side Space: .85" [21.6]



Finish Bright electro-zinc (C) (RoHS Compliant)

Even Lengths 12" - 24", 28" and 32" [300 mm - 600 mm, 700 mm and 800 mm]

Height 1.43" [36.4 mm]

Travel Two-way travel, full extension

Load 100 lbs.** [45 kg] per pair

Also Center detent, non disconnect

Hardware Not included ** Load rating based on 80,000 cycles.

Part Number	Slide Length	Slide	Travel	Travel X 2	Α	В	Slide Weight	Load Rating
C0363-12	11.81 [300]	10.94 [278]	13.07 [332]	26.14 [664]	_	5.47 [139]	3.4 [1.54]	77 [35]
C0363-14	13.78 [350]	12.91 [328]	15.12 [384]	30.24 [768]	5.67 [144]	-	4.0 [1.81]	88 [40]
C0363-16	15.75 [400]	14.88 [378]	17.00 [432]	34.00 [864]	5.67 [144]	-	4.6 [2.08]	88 [40]
C0363-18	17.72 [450]	16.85 [428]	19.05 [484]	38.11 [968]	5.67 [144]	_	5.2 [2.35]	100 [45]
C0363-20	19.69 [500]	18.82 [478]	21.00 [532]	42.00 [1064]	5.67 [144]	_	5.8 [2.63]	100 [45]
C0363-22	21.65 [550]	20.78 [528]	22.99 [584]	45.98 [1168]	5.67 [144]	-	6.4 [2.89]	100 [45]
C0363-24	23.62 [600]	22.76 [578]	25.00 [632]	50.00 [1264]	5.67 [144]	_	6.9 [3.14]	100 [45]
C0363-28	27.55 [700]	26.69 [678]	29.00 [732]	58.00 [1464]	6.93 [176]	13.35 [339]	8.1 [3.70]	88 [40]
C0363-32	31.49 [800]	30.63 [778]	32.83 [834]	65.65 [1668]	6.93 [176]	15.31 [389]	9.3 [4.22]	88 [40]

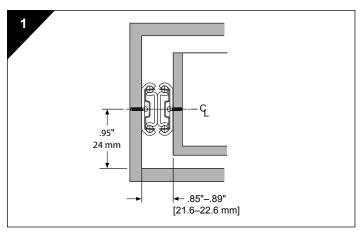
Mounting Instructions

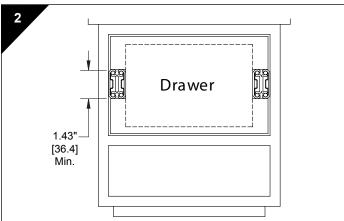
NOTE: The centerline for the cabinet member holes should be a minimum of .95" [24 mm] from the bottom of the cabinet opening (figure 1).

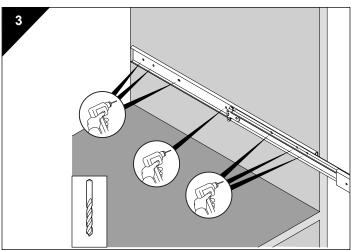
- Pre-drill the holes for the cabinet member (figure 3). Install the slide outer members to the cabinet using #8 pan head screws (figure 4). Make sure slides are parallel.
- Pre-drill holes for drawer member (figure 5). Install drawer member using #8 screws (not included). Do not tighten screws at this time. Cycle drawer at least twice in both directions to allow drawer to self adjust. Tighten all screws (See figure 5 and 5a). There should be no sign of stiffness or binding.

NOTE: If drawer fronts are required, they must be notched to clear the stationary member of the slide. See figure 2.

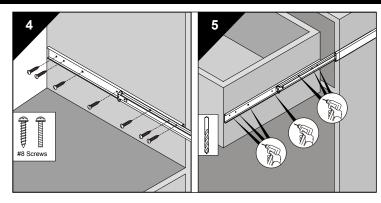
For maximum load capacity use all mounting holes (figure 5b).

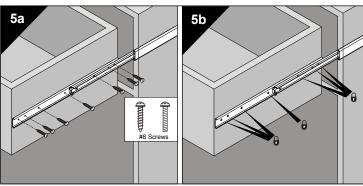












Slide Ordering Instructions

Complete your order for Accuride Model 0363 Two-Way Travel drawer slide by specifying the following:

		<u>20 Pair</u>	C 0363 -12
Total Required	l Slides		
Slide Finish -			_
Slide Model			
Slide Length			

Packaging

Bulk Pack: Box quantities varies by length. Hardware not included.

Specifications

Slide members and ball retainers: Cold rolled steel

Ball bearings: Carburized steel

RoHS Compliant

NOTE: Specifications, materials, prices, terms, and delivery are subject to change without notice.



Accuride International Inc.

12311 Shoemaker Avenue Santa Fe Springs, CA 90670 TEL (562) 903-0200

FAX (562) 903-0208

Manufacturing, Engineering, and Sales United States • Germany • Japan • Mexico • United Kingdom • China

For the most current technical information visit www.accuride.com

⚠ WARNING: This product can expose you to chemicals including nickel, which is known to the State of California to cause cancer and birth defects or other reproductive harm. For more information go to www.P65Warnings.ca.gov.

Copyright © 2020 Accuride International Inc. 3700-9531(1220)-MK137-R3-0820