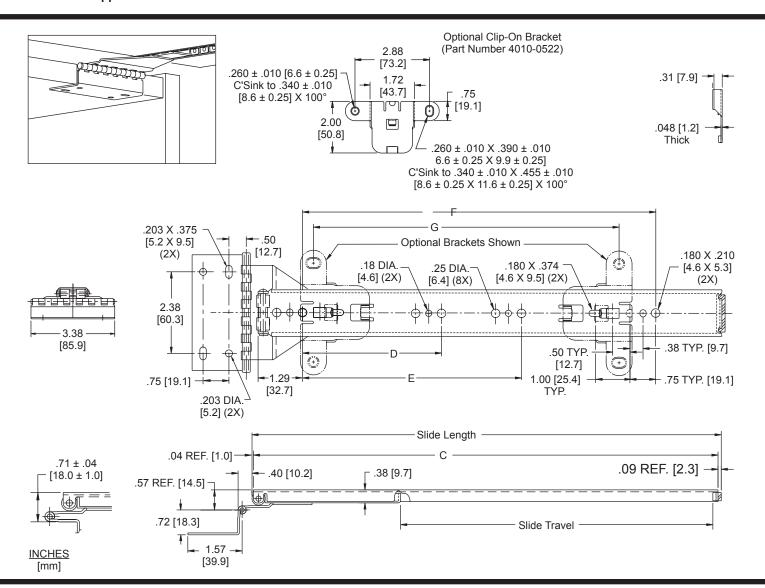




APPLICATIONS: Wood storage cabinets in open office systems, medical office storage cabinets, and other cabinets with doors rotating upward and retracting over the top. **Not recommended for vertical applications.**

Over the Top Flipper Door Slide®
Up to 30 lb. [14 kg.] Capacity



Finish	Bright electro-zinc (C) or black zinc ‡ (CB)
	plating available

plating available

Length 10" to 24" [252 mm to 608 mm]

Travel See chart

Load Up to 30 lbs. [14 kg.] per pair

Door Sizes Up to 36" [914 mm] wide doors

Hardware #8 slotted pan head or slotted binding

head screws

Also Silenced open and closed

Part Number	Slide Length	Slide Travel	С	D	E	F	G
1145-10	9.94 [252.5]	6.32 [160.5]	9.81 [249.2]			6.60 [167.6]	5.45 [138.4]
1145-12	11.94 [303.3]	8.32 [211.3]	11.81 [300.0]	5.04 [128.0]		8.82 [224.0]	7.45 [189.2]
1145-14	13.94 [354.1]	10.32 [262.1]	13.81 [350.8]	5.04 [128.0]		8.82 [224.0]	7.45 [189.2]
1145-16	15.94 [404.9]	12.32 [312.9]	15.81 [401.6]	5.04 [128.0]		12.60 [320.0]	11.23 [285.2]
1145-18	17.94 [455.7]	14.32 [363.7]	17.81 [452.4]	5.04 [128.0]		13.86 [352.0]	12.49 [317.2]
1145-20	19.94 [506.5]	16.32 [414.5]	19.81 [503.2]	5.04 [128.0]		16.38 [416.0]	15.01 [381.3]
1145-22	21.94 [557.3]	18.32 [465.3]	21.81 [554.0]	5.04 [128.0]	13.86 [352.0]	18.90 [480.0]	17.53 [445.3]
1145-24	23.94 [608.1]	20.32 [516.1]	23.81 [604.8]	5.04 [128.0]	13.86 [352.0]	18.90 [480.0]	17.53 [445.3]

[‡] Minimum order quantities may apply.

Installation Instructions

Model 1145 Wood Applications 3/4" [19.1 mm] min. thick door

CAUTION: During operation, the door may be over-rotated, stressing the slide-to-door mounting screws. When the clip-on brackets aren't used, mounting screws are quite short and may not hold sufficiently in particle composition doors such as MDF. Apply hot melt glue or similar adhesive to bottom of rout as slides are installed for an extra margin of safety.

- Whenever possible, use of the clip-on mounting brackets is recommended. These will allow use of 5/8" long screws for full thread purchase in softer door materials. See Figure 1 for routing dimensions.
- Clip brackets into special slots in slide.
- Mount slides using screws in slotted holes only. This allows adjustment of door to cabinet opening. After fitting, install screws in round holes on brackets to secure in position.
- Rout case top to achieve desired gap. Move hinge assembly to bottom of door and align hinges to pre-drilled holes. See Figure 2.
- When clip-on brackets cannot be used, rout door for slides as shown in Figures 3 and 4. Routing to a depth of 11/32" [8.7 mm] will minimize gap behind door.
- 6. Attach slides to door using short (7/16" max. length) screws. Check alignment to cabinet, adjust slide locations as required, and mark slide locations. Remove slides and reinstall using hot-melt or similar high-strength adhesive. Install screws (minimum of 4) using polymer glue, ensuring screw heads do not obstruct ball retainer.

Slide Ordering Instructions

Complete your order for Accuride model 1145 by specifying the following:

	<u>100 Pair</u>	<u>C</u> <u>1145</u> <u>-16</u> <u>D</u>
Total Required Slides ——		
Slide Finish ————		
Slide Model ————		
Slide Length ————		
Optional Polybag Packaging		

Optional Clip-On Brackets-Ordered Separately

Optional Clip-On Brackets

Clip-on brackets are unhanded. They are ordered in **bulk** or as a **kit**. For **bulk**, order 4 brackets for each pair of slides ordered.

	<u>200 Each</u>	4010-0522 <u>-CE</u>
Total Clip-On Brackets Required ————————————————————————————————————		
(For zinc finish order "CE"; for blace	k finish orde	er "BE")

For **kits**, order 1 bracket kit for each pair of slides ordered. Each kit contains 4 clip-on brackets and 8 bracket mounting screws.

		KE (Zinc Finish) KE (Black Finish)
Total Kits Required ———		,
(For 50 pair slide order)		
Kit Part Number ————		

Packaging

Distributor (D) Pack: All lengths are packaged 5 pair per box.

Polybag includes 2 slides, 4 clip-on brackets, mounting screws, and installation instructions.

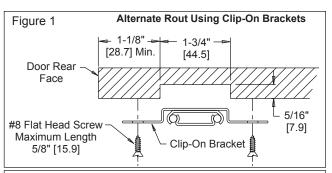
Bulk (P) Pack: Lengths 10"-22" are packaged 12 pair per box.

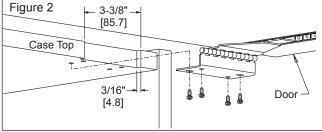
Length 24" is packaged 6 pair per box. Mounting screws ordered separate.

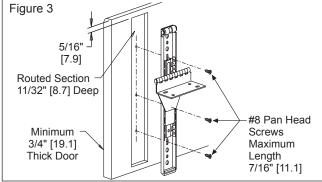
Specifications

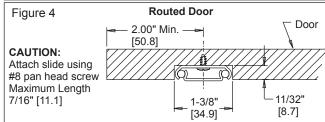
Slide members and ball retainers: Cold rolled steel Ball bearings: Acetal polymer and carburized steel

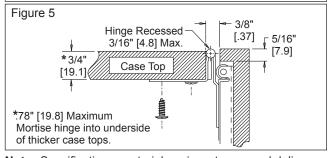
Copyright © 2002 Accuride International Inc. 3700-9410(9409)-MK561-R5-0207











Note: Specifications, materials, prices, terms, and delivery are subject to change without notice.

-Accuride

ACCURIDE INTERNATIONAL INC.

12311 Shoemaker Avenue Santa Fe Springs, CA 90670

TEL (562) 903-0200 FAX (562) 903-0208 www.accuride.com

Manufacturing, Engineering, and Sales

United States • Germany • Japan • Mexico • United Kingdom • China

Copyright © 2002 Accuride International Inc. 3700-9409(9410)-MK069-R5-0207