

Standard Locks for Special Needs

## The Family Of...











PO Box 200 Mauldin, SC 29662

Phone: 864-297-6655 Fax: 864-297-9987 national@compx.com

compx.com/national

715 Center Street Grayslake, IL 60030

Phone: 847-752-2500 Fax: 847-752-2419

fort@compx.com

compx.com/fort

HINGES

715 Center Street Grayslake, IL 60030

Phone: 847-752-2600 Fax: 847-752-2420

timberline@compx.com

compx.com/timberline

PO Box 200 Mauldin, SC 29662

Phone: 864-297-6655

Fax: 864-297-9987

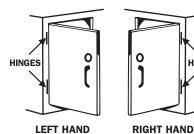
chicago@compx.com

compx.com/chicago

#### how cabinet locks are used

#### DOOR APPLICATION

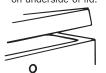
Bolt or cam at side locks to frame.



At which edge of door hinges are located determines hand of door when facing door.

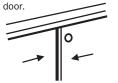
#### LID APPLICATION

Lock engages strike mounted on underside of lid.



### SLIDING (By-pass) DOOR APPLICATION

Lock engages strike mounted on rear door.

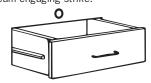


#### SINGLE DRAWER APPLICATIONS

Drawer mounted lock – Bolt or cam locks on frame.

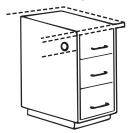


Frame mounted lock – Cam locks on back of drawer front with hook cam engaging strike.



#### **MULTIPLE DRAWER APPLICATIONS (Wood construction)**

#### PEDESTAL/FILE



Side mounted gang lock – vertical bar movement locks all drawers simultaneously.

### DESK



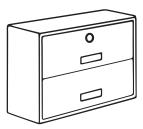
Center drawer mounted lock – Bolt locks on frame or top. Side drawer mechanism(s) actuated by locked center drawer secures drawers.

#### PEDESTAL/FILE



Top drawer mounted lock activates side mechanism securing other drawers.

#### LATERAL FILE



Top drawer mounted lock activates side mechanisms securing other drawer(s); also allows only opening one drawer at a time.



### table of contents

Description	P	age
Cams		_
,		
Cam Locks		
Center Drawer Locking Hardware		
Chest Locks		. 19
Circuit Breaker Cabinet Lock		. 21
Code Books		. 25
Deadbolt Locks	16 &	17
Disc Tumbler Locks	11	-21
Display Boards		. 27
Door & Drawer Locks		
Combination Cam Lock – DualAxess°		
File Cabinet Locks		
Furniture Locks		
Gang Locks		
Garage Door Lock		
Handle Locks		. 20
Install-tool, pin tumbler		6
Interchangeable Cylinder Locks	7, 15	-17
Key Blanks2	24 &	25
•		

Description	Page
Key Hole Escutcheon	22
Keying Kits and Parts	26
Knob Locks	
Lateral File Locking Hardware	18
Lever Tumbler Locks	19
Lid Locks	19
Mail Box Locks	
Master Keys	
Padlockable Cam Lock	
Pedestal Locking Hardware	
Pin Tumbler Locks	4-10
RemovaCore Furniture Locks	
Replacement cylinder, pin tumbler	
Screwdriver Cam Latch	
Sliding Door Locks	
Showcase Locks	
Spring bolt Locks	
Strikes & Mounting Plates	
Warded Barrel Key Locks	19

### numerical index

Part # Page	<u> Part # Page</u>			
V69B boards27	C7020-2217	D809014	C870111	C885015
V70P-1, 2, 3, 426	C7101-1623	C8101-94	C8703-0614	D889025
C500SP22	C712022	C8131, 33, 355	C8710-268	C889611
C2001-1722	C713710	C813710	C8730-359	D8950-5218
C201817	C71637	C81395	C8747–5920	D899925
C20735	D8001, 225	C8140-5510	C8762, 63, 6421	C9100-C95009
C3730-5926	C801021	C8160, 61, 637	D8776, 77, 7824	RC-0786
D4290-9724	D8030, 3119	C8173-805	D877915	RC-1386
D429925	C8040-4711	C8183,887	D8780-9624	CXL-3713-0786
D4300,019,25	C8051-5512	D8193,9425	C879721	CXL-3713-1386
D4400 9, 25	C8060, 6113	C820719	D879824	CXL-3718-0786
D6676-8626	C806222	C8252,5319	D879925	CXL-3718-1386
C6782–9826	C806513	C838419	C880314	TL-0786
C7001–1423	C807021	C841419	C882619	TL-1386
C701517	C8073,7513	D841925	C8830-3616	DR-H-37136
C701712	C808013	D8590,9125	D8838-4017	DWR-H-37186

### finish codes

Finish code applies to exposed portions of lock and is indicated by part number suffix, i.e.: C8053-3 Bright Brass finish.

2C – Zinc Plated 3 – Bright Brass 4 – Satin Brass 4G – Antique Brass 14A – Bright Nickel 19 – Black 26 - Bright Chrome 26D - Dull Chrome (brushed)

### key codes

Key codes stamping may appear with or without zeros preceding other numbers, i.e.: C001A and C1A are the same key code.

# STOCK

## Through your CompX National distributor — a program to meet your lock requirements.

CompX National manufactures a wide variety of locks for residential, commercial and industrial use. We've been solving security problems since the need for metal cabinet locks brought about the founding of our company in 1903.

The locks shown in this catalog are particularly well-suited to serve the replacement market, as well as component manufacturers.

Working through your CompX National distributor, we offer a program that is committed to serving your needs.

#### A complete selection of locks

- Door and drawer locks for virtually every application, every security requirement
- Wide variety of mail box locks
- Locking devices of every description for use in schools, institutional and commercial buildings
- Key blanks and keying kits to complement each of our locks

#### Packaged for your convenience

- All hardware is individually packed in see-thru poly-bags for product protection and easy inspection
- Poly-bags of like hardware are grouped in popular quantities and placed in handy cases
- Case designed for convenience in storage and ease in handling



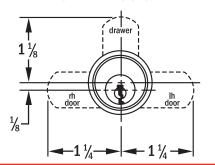






### pin tumbler cylinder cam locks

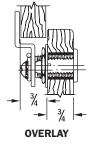
#### **CAM DIMENSIONS**

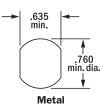


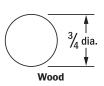
Through the use of a shifter, the 360° key turn turns the cam 90° in either direction. Actual application determines which cam position is the locked position. Each lock is furnished with an alternate cam for opposite cam turn.

	Applications: solid lines show locked position of cam		Applications: s	Position of shifter on back of lock	
right hand door	drawer	<b>60</b>	left hand door	drawer	

### MOUNTING HOLES FOR CYLINDER CAM LOCKS







### BRASS CONSTRUCTION





C8102

The C8102, as shown above in both pictures, is a Multi-Functional Pin Tumbler Cam Lock with a 1–1/16" Cylinder Length. **The lock is packaged with four (4) cams, two straight and two double formed**. This allows the lock to be used for multiple applications for either drawer or right hand/left hand doors with lipped or overlay construction.

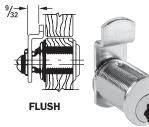


C8101 C8103 C8109 **APPLICATION** – For drawer, R.H. or L.H. doors. C8103 and C8109 are for lipped or overlay construction. For overlay application, the combined thickness of front and frame cannot exceed the cylinder length. Also see overlay detail below. The other locks are for flush application.

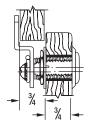
**OPERATION** – 90° cam turn, key removable in both locked and unlocked positions.

**KEYING** – Will key together with all other pin tumbler locks using D4291 key blank except locks shown on pages 8 and 9. See table for available keying. Master keying to GM1.

**PACKAGING** – Supplied with two keys, trim washer, spur washer for wood, C2014 cam lock mounting plate for wood, mounting nut and two cams. If flat washer (for metal) is needed, order C2015-2C separately. See page 22.



C8106 C8108



#### OVERLAY

Specific cams to be used with C8102 lock are available for overlay construction using a 3/4" thick front and 3/4" thick frame. See page 23 for details.

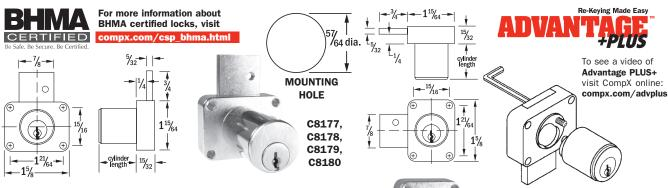
		Maximum		Key Cl	hanges				
Part No.	Type of Mounting	Cylinder Length	Material Thickness	KA* Codes	KD	MKKD	Case Quantity	Reference Number	Key Blank
C8101-26D Lipped/		15/16"	5/8"	4	850	650	10	M2-0106B	D4291
C8101-4	Overlay	15/16"	5/8"	2	850		10	M2-0106B	D4291
C8102-26D	Flush	1-1/16"	3/4"	4	850	650	10	M2-0106DF	D4291
C8102-4	Flush	1-1/16"	3/4"	2	850		10	M2-0106DF	D4291
C8103-26D	D Lipped/	1-3/16"	7/8"	4	850	650	10	M2-0106L	D4291
C8103-4	Overlay	1-3/16"	7/8"	2	850		10	M2-0106L	D4291
C8106-26D	Flush	1-7/16"	1-1/8"	4	850	650	10	M2-0106MF	D4291
C8106-4	Flush	1-7/16"	1-1/8"	2	850		10	M2-0106MF	D4291
C8108-26D	Flush	1-3/4"	1-3/8"	4	850	650	10	M2-0106NF	D4291
C8108-4	Flush	1-3/4"	1-3/8"	2	850		10	M2-0106NF	D4291
C8109-26D	Lipped/	1-3/4"	1-1/2"	4	850	650	10	M2-0106N	D4291
C8109-4	Overlay	1-3/4"	1-1/2"	2	850		10	M2-0106N	D4291

\*Key Codes used: 2 Codes - 107 and 915.

4 Codes - 101, 103, 107 and 915.



### pin tumbler door & drawer locks



APPLICATION - For drawers, R.H. or L.H. doors. Surface mounted. Requires 57/64" diameter hole for cylinder.

**OPERATION** – Key removable in both locked and unlocked positions.

KEYING - Will key together with all other pin tumbler locks using D4291 key blank except locks shown on pages 8 and 9. See table for available keying. Master keying to GM1.

**PACKAGING** – Supplied with two keys, strike and mounting screws. If trim ring is required, order C2017 separately. See page 22.



C8173, C8174, C8175

The PLUS feature allows you to remove the cylinder from our pin tumbler box locks while the lock remains in place. No mounting screws need to be removed. Simply use a 5/64" allen wrench from the back to remove the cylinder and plug for re-keying.

						Key Cl	nanges			
Part No.	Installation	Bolt Type	Cylinder Length	Bolt Travel	KA* Codes	KD	MKKD	Case Quantity	Reference Number	Key Blank
C8173-26D	Door	Dead	7/8"	3/4"	4	850	650	10	M2-3713-301	D4291
C8173-4	Door	Dead	7/8"	3/4"	2	850	650	10	M2-3713-301	D4291
C8173-4G	Door	Dead	7/8"	3/4"	2	850	l –	10	M2-3713-301	D4291
C8174-26D	Door	Dead	1-1/8"	3/4"	4	850	650	10	M2-3713-311	D4291
C8175-26D	Door	Dead	1-3/8"	3/4"	4	850	650	10	M2-3713-321	D4291
C8178-26D	Drawer	Dead	7/8"	3/4"	4	850	650	10	M2-3718-301	D4291
C8178-4	Drawer	Dead	7/8"	3/4"	2	850		10	M2-3718-301	D4291
C8178-4G	Drawer	Dead	7/8"	3/4"	2	850	l –	10	M2-3718-301	D4291
C8177-26D	Drawer	Dead	1-1/8"	3/4"	4	850	<u> </u>	10	M2-3718-311	D4291
C8179-26D	Drawer	Dead	1-3/8"	3/4"	4	850	650	10	M2-3718-321	D4291
C8179-4	Drawer	Dead	1-3/8"	3/4"	2	850		10	M2-3718-321	D4291
C8180-26D	Drawer	Dead	1-5/8"	3/4"	4	850	650	10	M2-3718-331	D4291

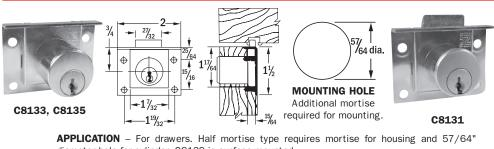


1/8" black plastic spacer for pin tumbler door and drawer locks, 25 pcs. per bag.

**Certified Grade** 2 locks also available for MRI applications non-ferrous or nonmagnetic versions. Made to order.

**NEW!** 

All locks above are ANSI/BHMA certified Grade 2 A156.11. Grade 1 locks are available as special order.

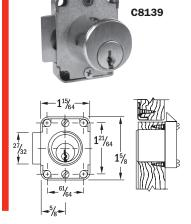


diameter hole for cylinder. C8139 is surface mounted.

**OPERATION** - Key removable in both locked and unlocked positions except C8131 and C8139.

**KEYING** – Will key together with all other pin tumbler locks using D4291 key blank except locks shown on pages 8 and 9. See table for available keying. Master keying to GM1. Not rekeyable.

PACKAGING - Supplied with two keys, strike and mounting screws. If trim ring is required, order C2017 separately. See page 22.



						Key Changes				
Part No.	Installation	Bolt Type	Cylinder Length	Bolt Travel	KA* Codes	KD	MKKD	Case Quantity	Reference Number	Key Blank
C8131-26D**	Drawer	Spring	7/8"	7/32"	4	850	650	10	M2-3701-121	D4291
C8131-4**	Drawer	Spring	7/8"	7/32"	2	850	_	10	M2-3701-121	D4291
C8133-26D	Drawer	Dead	7/8"	1/4"	4	850	_	10	M2-3700-111	D4291
C8133-4	Drawer	Dead	7/8"	1/4"	2	850	_	10	M2-3700-111	D4291
C8135-26D	Drawer	Dead	1-1/8"	1/4"	4	850		10	M2-3700-159	D4291
C8139-26D**	Door	Spring	3/4"	7/32"	4	850	650	10	M2-3719-092	D4291

<sup>\*</sup>Key Codes used: 2 Codes - 107 and 915.

4 Codes - 101, 103, 107 and 915.

<sup>\*\*</sup>Key removable in locked position only.



### JUST REPLACE THE CYLINDER

## NO NEED TO RE-PIN AND CUT NEW KEYS





**RC-078 RC-138** 

APPLICATION - For existing drawers and R.H. or L.H. doors.

**OPERATION** – Key removable in both locked and unlocked positions.

KEYING - Will key together with all other pin tumbler locks using D4291 key blank except locks shown on pages 8 and 9. See table for available keying. Master keying available.

PACKAGING - Supplied with locking cylinder, two keys, sleeve

Replacement Cylinder Part No.	CompX National Part No.	Installation	Cylinder Length
RC-078*	C8173-26D	Door	7/8"
RC-078*	C8178-26D	Drawer	7/8"
RC-138*	C8179-26D	Drawer	1-3/8"

\* Not part of the STOCK LOCKS program

- Two cylinder sizes: 7/8" and 1-3/8"
- No need to specify door or drawer each replacement cylinder size will work on door OR drawer applications
- Keying options: KA, KD, MKKD
- Finish: 26D (dull chrome)
- Package includes: locking cylinder, two keys, sleeve



The Advantage Pus feature allows easy removal of the locking cylinder from the lock body without having to remove the lock body from the application. Simply insert a 5/64" Allen tool into the back of the lock and remove the locking cylinder from the front.



## Special keyed replacement cylinders available through CompXpress!

**Shipped next business day** from one of two locations (Rancho Cucamonga, CA & Mauldin, SC). Master keyed, keyed alike in groups.

### **NEW** install-tool for pin tumbler door and drawer lock



Ship casework on time without having to wait for locks because of delayed key schedules

#### How to use

Stock housings (door, drawer) and install-tools in both lengths, assemble prior to installation

Part number	Description	Cylinder Length	Installation
TL-078	Install-tool	7/8"	door, drawer
TL-138	Install-tool	1-3/8"	door, drawer
DR-H-3713*	Cabinet door housing	_	door
DWR-H-3718*	Cabinet drawer housing	_	drawer

Includes mounting hardware, strike

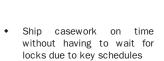
#### - OR -

Order the housings with install-tool pre-assembled

Part number	Description	Cylinder Length	Installation
CXL-3713-078	Install-tool with door housing	7/8"	cabinet door
CXL-3713-138	Install-tool with door housing	1-3/8"	cabinet door
CXL-3718-078	Install-tool with drawer housing	7/8"	cabinet drawer
CXL-3718-138	Install-tool with drawer housing	1-3/8"	cabinet drawer

CompX Lean is not part of the STOCK LOCKS program





- No need to specify door or drawer - each install-tool size will work on door OR drawer applications
- Two cylinder sizes: 7/8" & 1-3/8"
- Install-tool has thumb turn to lock / unlock application for shipping
- Keyed-to-schedule replacement cylinders sent to the job site (see Replacement Cylinder section above)

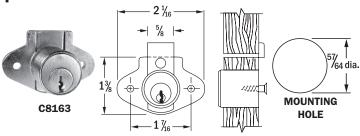


During installation of casework, remove install-tool and insert replacement cylinders with Advantage Plus





### pin tumbler drawer locks



**APPLICATION** – For drawers. Surface mounted. Requires 57/64" diameter hole for cylinder.


**OPERATION** – Key removable in both locked and unlocked positions.

**KEYING** – Will key together with all other pin tumbler locks using D4291 key blank except locks shown on pages 8 and 9. See table for available keying. Master keying to GM1.

**PACKAGING** – Supplied with two keys and mounting screws. If trim ring is required, order C2017 separately. See page 22.

#### "THE ADVANTAGE PLUS"







C7163-2C

for C8163 drawer lock provides 3" extension, can be cut to required length. Packed 20 pcs. per bag.

						Key Changes				
Part No.	Installation	Bolt Type	Cylinder Length	Bolt Travel	KA* Codes	KD	MKKD	Case Quantity	Reference Number	Key Blank
C8163-26D	Drawer	Dead	15/16"	11/32"	4	850	650	10	M2-3705	D4291
C8163-4	Drawer	Dead	15/16"	11/32"	4	850	650	10	M2-3705	D4291

### pin tumbler door & drawer locks

## "THE ADVANTAGE PLUS" CAM LOCKS

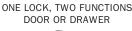
The locks are fastened in place with two screws for easy installation. Re-keying or servicing is accomplished by removing the cam retaining screw and cam. Use a 5/64" allen wrench to remove the plug cylinder assembly. The mounting plate remains installed on the cabinet. Re-key as required and reinstall cylinder plug assembly on mounting plate.

#### U.S. PATENT NO. 5.678.438

**APPLICATION** – For drawer, R.H. or L.H. doors. C8183 assembled for door function. C8188 assembled for drawer function.

 $\ensuremath{\mathbf{OPERATION}}\xspace - 90^{\circ}$  cam turn, key removable in both locked and unlocked positions.

**KEYING** – Will key together with all other pin tumbler locks using D4291 key blank except locks shown on pages 8 and 9. See table for available keying. Master keying to GM1.

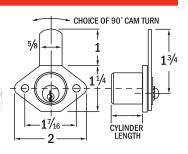




C8183
Assembled as a Assembled Door Lock a Draw



**C8188**Assembled as a Drawer Lock



57, 764 dia.

MOUNTING
HOLE

**PACKAGING** – Supplied with two keys, extra backplate, two cams and two mounting screws. If trim ring is required, order C2017 separately. See page 22. **Note:** If formed cam is required, order C7113 or C7116. See page 23.

			Maximum		Key Changes				
Part No.	Type of Mounting	Cylinder Length	Material Thickness	KA* Codes	KD	MKKD	Case Quantity	Reference Number	Key Blank
C8183-26D	Flush	7/8"	7/8"	4	850	650	10	M2-8183	D4291
C8188-26D		1-3/8"	1-3/8"	4	850	650	10	M2-8188	D4291

<sup>\*</sup>Key Codes used: 4 Codes - 101, 103, 107 and 915.

### pin tumbler drawer lock



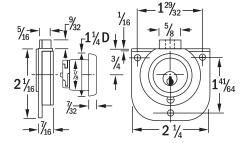
C8161 C8160

**APPLICATION** – Replacement lock housing and cylinder for drawers with 7/8" thick fronts. Half mortise design.

**OPERATION** – Key removable in both locked and unlocked positions. Interchangeable cylinders are attached or removed through the use of a special key at back of lock.

**KEYING** – Keyed differently (100 changes).

**PACKAGING** – C8160 cylinder supplied with two keys. C8161 lock housing supplied with cylinder removal key and mounting screws.



Part No.	Type of Mounting or Installation	Bolt Type	Minimum Material Thickness	Bolt Travel	Key Changes KD	Case Quantity	Reference Number	Key Blank
C8160-26D	In Housing	_	_	_	100	10	M2-3720-025	D4292
C8161-26	Drawer	Dead	7/8"	9/32"		10	M3-3720-011	_

Part No.: M337201341W010J for replacement cylinder removal keys.



## **---** 1<sup>7</sup>/<sub>32</sub> −-90° CCW - % → Replaces Industries C8710

90° CCW

1/16 material-

1%32

Replaces Bommer

Industries

### pin tumbler mail box locks

#### **GENUINE FACTORY REPLACEMENT LOCKS**

APPLICATION - For doors on architectural mail boxes serviced by United States Postal Service.

**OPERATION** – 90° cam turn. See drawing for specific operation.

Key removal in locked position only. Cams not removable.

**KEYING** – Available keyed differently only (1,000 changes). Key blank part number D4291.

PACKAGING - Supplied with two keys and a spring mounting clip. C8720 furnished with trim ring. Case quantity 25.

\*C8712 and C8720 are provided with a threaded cylinder, with proper clip grooving.

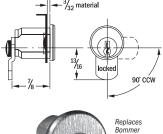


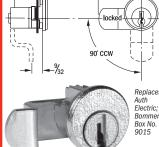




Industries

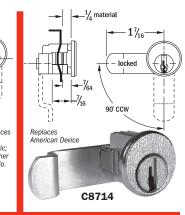
C8712\*

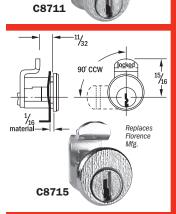


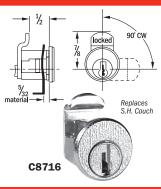


C8713

-7/<sub>64</sub> material

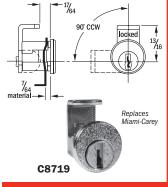


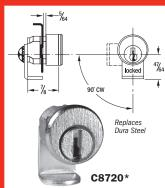




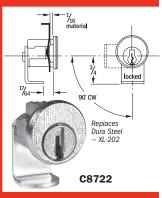


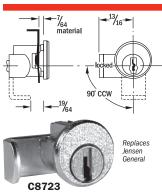


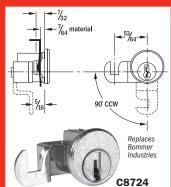


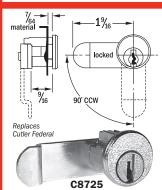


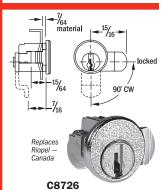




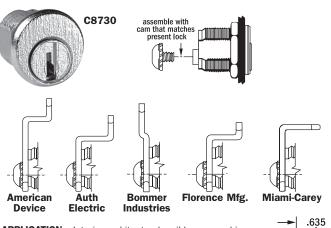








### pin tumbler "multi-cam"™ mail box locks

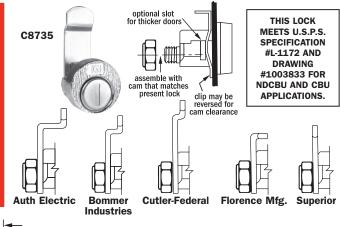


**APPLICATION** – Interior architectural mail boxes used in apartments, condominiums, schools, lobbies. Nut or clip mounted. **OPERATION** – 90° counter-clockwise cam turn to open.

Key removable in locked position only.

**KEYING** – Available keyed differently only (1,000 changes). Key blank part number D4291.

**PACKAGING** – Supplied with selection of five cams, two keys, mounting nut, mounting clip and cam screw. Case quantity 25.



**APPLICATION** – Exterior pedestal-mounted neighborhood boxes. Has keyway dust shutter for lock protection. Clip mounted.

 $\mathbf{OPERATION} - 90^{\circ}$  clockwise cam turn to open. Key removable in locked position only.

**KEYING** – Available keyed differently only (1,000 changes). Key blank part number D4291.

**PACKAGING** – Supplied with a selection of five cams, two keys, mounting clip, cam locking nut. Case quantity 25.

**C8732** same as C8735 without cams, with 90° cw. **C8733** same as C8735 without cams, with 90° ccw.

### new pin tumbler mailbox locks

## C9100 & C9200 are the only mailbox locks approved by USPS for 4C (CBU) mailboxes.





Accommodates up to 3/16" thick cam C7120

Key Blank codes:

Standard	Reverse
Part no.	Part no.
D4300	D4301
1000 - 1000	2000 - 2000

min. dia.

MOUNTING

HOLE FOR

C87XX LOCKS

3000 - 1999 2000 - 2999 3000 - 3999 4000 - 4999 Key blanks ship 50 per box.

Drain holes on the bottom of the cylinder

#### USPS specification "USPS-L-1172C" for USPS-STD-4C mailboxes

**APPLICATION** – Exterior pedestal-mounted neighborhood boxes. Has keyway dust shutter for lock protection. Clip mounted.

**OPERATION** – C9100 operates clockwise. C9200 operates counter clockwise. Key removable in locked position only.

**KEYING** – Available keyed differently only (2,000 changes). See chart for correct key blank part number.

**PACKAGING** – Includes: a spring clip, mounting nut and (3) keys. Case quantity 25.

Replacement cam part number C7120 available as separate item. See page 22.

#### new!

### postal locks for non-USPS delivered sites

These new postal locks are for private delivery postal mailboxes only in colleges, universities, commercial buildings, mail / parcel centers. They are direct dropin replacements for original USPS locks.

Lock can withstand

1000 pounds of force

applied to the cam



**APPLICATION** – Interior, pedestal-mounted or in-wall boxes. Screw mounted. Hardware not included. Commercial equivalent of USPS 306B.

 $\ensuremath{\mathbf{OPERATION}}\xspace - 90^\circ$  counter-clockwise cam turn to open. Key removable in locked position only.

**KEYING** – Available keyed differently only (4,000 changes). Key blank part number D4400.

**PACKAGING** – Supplied with cam assembled and three keys. Case quantity 25.





**APPLICATION** – Interior, pedestal-mounted or in-wall boxes. Screw mounted. Hardware not included. Commercial equivalent of USPS 306D.

**OPERATION** – 90° counter-clockwise cam turn to open. Key removable in locked position only.

**KEYING** – Available keyed differently only (4,000 changes). Key blank part number D4400.

**PACKAGING** – Supplied with cam assembled and three keys. Case quantity 25.



C9500

**APPLICATION** – Interior, pedestal-mounted or in-wall boxes. Screw mounted. Hardware not included. Commercial equivalent of USPS 308.

**OPERATION** – 30° counter-clockwise cam turn to open. Key removable in locked position only.

**KEYING** – Available keyed differently only (4,000 changes). Key blank part number D4400.

**PACKAGING** – Supplied with three keys. Case quantity 25.



### pin tumbler drawer locks



#### New - C8137 lock with STAINLESS STEEL bolt!

The stainless steel bolt withstands a higher degree of abuse and is a direct replacement for existing C8137 with die-cast bolts.

**APPLICATION** – For center drawers of metal desks. Fits special piercing of drawer front and selvedge (see drawing).

**OPERATION** – Key removable in both locked and unlocked positions.

**KEYING** – Will key together with all other pin tumbler locks using D4291 key blank except locks shown on pages 8 & 9. See table for available keying. Master keying to GM1.

PACKAGING - Supplied with two keys, mounting nut and stainless steel insertable bolt.

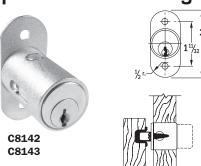
Part No.: C7137 - Stainless steel replacement insertable bolts. Sold in bags of 10.

M337272116X150J - Die-cast replacement insertable bolts.

						Kev Cl	nanges			
Part No.	Installation	Bolt Type	Cylinder Length	Bolt Travel	KA* Codes	KD	MKKD	Case Quantity	Reference Number	Key Blank
C8137-26D	Metal Drawer, 1/4" Max Mat'l Thickness	Stainless steel Insertable Dead Bolt	19/32"	7/16"	4	850	650	10	M2-3727-001	D4291

<sup>\*</sup>Key Codes used: 4 Codes - 101, 103, 107 and 915.

### pin tumbler sliding door, file cabinet locks

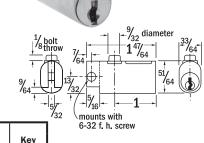


**APPLICATION** – C8140 is for sliding glass doors. C8142 and C8143 are for wood sliding doors and require a 7/8" diameter hole in front door for cylinder. C8150 is used internally on filing cabinets to gang lock drawers.

**OPERATION** – C8140 and C8150: key removable in locked position only. C8142 and C8143: key removable in both locked and unlocked positions.

**KEYING** – Will key together with all other pin tumbler locks using D4291 key blank except locks shown on pages 8 & 9. See table for available keying. Master keying to GM1.

**PACKAGING** – Supplied with two keys. C8142 and C8143 furnished with strike and mounting screws. If trim ring is required, order C2017 separately. See page 22.



C8150

						Key Changes				
Part No.	Installation	Bolt Type	Cylinder Length	Bolt Travel	KA* Codes	KD	MKKD	Case Quantity	Reference Number	Key Blank
C8140-26D	Plate Glass Sliding Doors	Internal Spring	_	_	4	100	_	10	M2-0225-001	D4291
C8142-26D	Sliding Doors	Plunger	1-1/8"	7/16"	6	100	100	10	M2-3707-157	D4291
C8142-4	Sliding Doors	Plunger	1-1/8"	7/16"	2	100	_	10	M2-3707-157	D4291
C8143-26D	Sliding Doors	Plunger	1-3/8"	7/16"	4	100	_	10	M2-3707-160	D4291
C8143-4	Sliding Doors	Plunger	1-3/8"	7/16"	2	100	_	10	M2-3707-160	D4291
C8150-26D	Filing Cabinet	Spring	_	1/8"	5	850		10	M2-4847-001	D4291

<sup>\*</sup>Key Codes used: 2 Codes - 107 and 915.

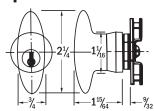
4 Codes - 101, 103, 107 and 915.

5 Codes - 101, 102, 103, 107 and 915.

6 Codes - 101, 103, 105, 106, 107 and 915.



### pin tumbler knob locks



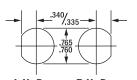
**APPLICATION** – For metal cabinets doors. Reversible for R.H. or L.H. application. Latch plate is used for either in 2\*\* or 3 point latching.

**OPERATION** – 90° turn to open. Choice of key operation, see table.

**KEYING** – Will key together with all other pin tumbler locks using D4291 key blank except locks shown on pages 8 & 9. See table for available keying. Master keying to GM1.

 $\label{eq:packaging} \textbf{PACKAGING} - \textbf{Supplied} \ \textbf{with two keys, mounting nut and screw for latch plate}.$ 

\*\*Install with tongue pointing away from jamb.



L.H. Door R.H. Door MOUNTING HOLES



Part No.	Installation	Operation of Key	Maximum Material Thickness	KA* Codes	Key Changes KD	Case Quantity	Reference Number	Key Blank
C8154-26D	Door	Key Removable in Both Locked and Unlocked Positions	1/8"	3	650	10	M2-0721-010 w/M3-6921	D4291
C8155-26D	Door	Key Removable in Locked Position Only	1/8"	1	650	10	M2-0721-060 w/M3-6921	D4291

<sup>\*</sup>Key Codes used: 1 Code - 915.

3 Codes – 103, 107 and 915.



### disc tumbler drawer locks



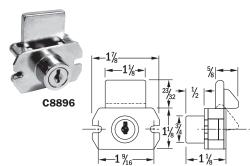
**APPLICATION** – C8701: for center drawers of metal desks. Fits special piercing of drawer front and selvedge (see drawing). C8896 is a specific replacement lock.

**OPERATION** – Key removable in both locked and unlocked positions.

**KEYING** – C8701 will key together with all other disc tumbler locks using D8785 key blank. See table for available keying. Master keying to E41A using D8783 key blank.

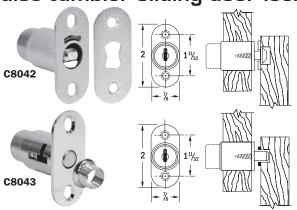
**PACKAGING** – Supplied with two keys. C8701 furnished with mounting nut.

**Part No.: M503441026X150J** – Replacement insertable bolts for C8701.



						Key Changes				
Part No.	Installation	Bolt Type	Cylinder Length	Bolt Travel	KA* Codes	KD	MKKD	Case Quantity	Reference Number	Key Blank
C8701-14A	Metal Drawer, 1/4" max. mat'l. thickness	Reinforced Insertable Dead Bolt	19/32"	11/32"	6	200	200	25	M4-0344-001	D8785
C8896-26D	Desk Drawer	Dead	1/2"	5/8"	1	50	_	10	M4-5596-001	D8785

### disc tumbler sliding door locks



**APPLICATION** – C8040 for glass sliding by-pass doors up to  $^{1}$ 4" thick. C8042 and C8043 for wood sliding doors - requires a  $^{7}$ 8" diameter hole in front door.

**OPERATION** – C8040: key removable in locked position only. C8042: push in cylinder, key turn engages bolt behind strike. C8043: pushing in cylinder locks doors. Key removable in both locked and unlocked positions.

**KEYING** – Will key together with all other disc tumbler locks using D8785 key blank. See table for keying. Master keying to E41A using D8783 key blank.

**PACKAGING** – C8040 supplied with two keys and felt pad to be applied to back of lock body. C8042 and C8043 supplied with two keys, strike and mounting screws. If trim ring is required, order C2017 separately – see page 22.



	I .						Key C	nanges	]		Non MK
	Part No.	Installation	Bolt Type	Cylinder Length	Bolt Travel	KA* Codes	KD	MKKD	Case Quantity	Reference Number	Key Blank
NEW!	C8040-14A	Sliding Glass Doors	Bolt	N/A	N/A	6	200	200	10	N/A	D8785
	C8042-26D	Sliding Doors	90° Turn Hook	7/8"	7/16"	3	200	_	10	M4-0057-001	D8785
	C8043-26D	Sliding Doors	Plunger	1"	7/16"	6	200	200	10	M4-0055	D8785
	C8043-3	Sliding Doors	Plunger	1"	7/16"	6	200	_	10	M4-0055	D8785
	C8043-14A	Sliding Doors	Plunger	1"	7/16"	6	200	_	10	M4-0055	D8785

<sup>\*</sup>Key Codes used: 1 Code - C415A • 3 Codes - C346A, C413A and C415A • 6 Codes - C346A, C390A, C413A, C415A, C420A and C642A.

### disc tumbler file cabinet locks



 $\label{eq:application} \textbf{APPLICATION} - \textbf{Used internally on filing cabinets to gang lock drawers.}$ 

**OPERATION** -Key removable in locked position only.

KEYING - Keyed only to "Pundra" keyway. See table for available keying.

**PACKAGING** – Supplied with two keys.

3/ <sub>16</sub>    -   -	$\begin{vmatrix}2 & & & 3\frac{3}{64} & & & & \frac{1}{4} & & & & \frac{1}{4} & & & & \frac{1}{4} & & & \frac{1}{4} & & & \frac{1}{4} & $	32
1/8	spring bolt retains lock	
1/ <sub>16</sub>	1 <sup>1</sup> / <sub>4</sub>	

Part No.InstallationBolt TypeBolt TravelKA\* CodesKDMKKDCase QuantityCase QuantityC8047-26...Filing CabinetSpring1/8"1200—10D8776

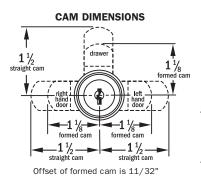


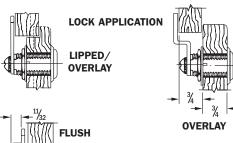


Key Codes used: 1 Code – P141A.

### disc tumbler cylinder cam locks

## **MOUNTING HOLES** FOR ALL CAM LOCKS .760 Wood Metal

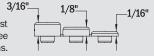




The C8053 lock using the C7014 cam accommodates overlay construction using a 3/4" thick front and 3/4" thick frame. See page 23 for details.

### All locks feature FlexaCam™

U.S. Patent No. 9,512,653. Three spacers enclosed with most CompX National threaded disc tumbler cam locks offer three thicknesses – providing up to 12 different dimensional variations.



APPLICATION - For drawers, R.H. or L.H. doors with lipped/overlay construction (straight cam) or flush construction (formed cam). For overlay application, the combined thickness of front and frame cannot exceed the cylinder length. Also see overlay detail at above right.

OPERATION - 90° cam turn on all locks. Key removable in both locked and unlocked positions.

KEYING - Will key together with all other disc tumbler locks using D8785 key blank. See table for available keying. Master keying to E41A using D8783 key blank.

PACKAGING - Supplied with two keys, trim washer, spur washer (for wood), mounting nut and two cams. If flat washer (for metal) is needed, order C2015-2C separately. See page 22.



cams unassembled

			Maximum		Key C	Key Changes			Non MK
Part No.	Type of Mounting	Cylinder Length	Material Thickness	KA* Codes	KD	MKKD	Case Quantity	Reference Number	Key Blank
C8051-14A		7/16"	7/64"	10	200	200	25	M4-0553	D8785
C8051-3	7	7/16"	7/64"	3	200	<u> </u>	25	M4-0553	D8785
C8052-14A	7	5/8"	15/64"	10	200	200	25	M4-0054	D8785
C8052-3	7	5/8"	15/64"	3	200	<u> </u>	25	M4-0054	D8785
C8054-14A	7	15/16"	5/8"	10	200	200	25	M4-0054B	D8785
C8054-3	Lipped/	15/16"	5/8"	3	200	_	25	M4-0054B	D8785
C8054-4G	Overlay or	15/16"	5/8"	3	200	<u> </u>	25	M4-0054B	D8785
C8053-14A	Flush	1-3/16"	7/8"	10	200	200	25	M4-0054C	D8785
C8053-3	7	1-3/16"	7/8"	6	200	200	25	M4-0054C	D8785
C8053-4G	7	1-3/16"	7/8"	6	200	200	25	M4-0054C	D8785
C8055-14A	7	1-7/16"	1-1/8"	10	200	200	25	M4-0054L	D8785
C8055-3	7	1-7/16"	1-1/8"	6	200	200	25	M4-0054L	D8785
C8055-4G	7	1-7/16"	1-1/8"	6	200	200	25	M4-0054L	D8785

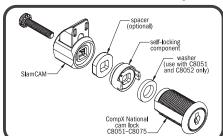
<sup>\*</sup>Key Codes used: 3 Codes - C346A, C413A and C415A.

6 Codes - C346A, C390A, C413A, C415A, C420A and C642A.

10 Codes - C205A, C267A, C346A, C361A, C390A, C413A, C415A, C420A, C441A and C642A.

### Self-locking SlamCAM – spring loaded latch





True convenience — release the key, and the self-locking component automatically returns the lock, along with SlamCAM (patent 9,605,455), to the locked position.

Part No.	Description	SlamCAM dimensions	Self-locking dimensions	Box quantity
<b>NEW!</b> C7017	SlamCAM, a spring loaded latch, along with the self- locking component, converts CompX National cam locks (C8051-C8075) into self-locking	13/16" wide, 1-7/16" high, 25/32" deep	3/4" diameter, 5/16" deep	25

Note: Using the self-locking component adds 5/16" to the length of the lock.

INSTALLATION NOTE: For C8051 and C8052, the washer must be installed between the cylinder and the self-locking component to secure the lock plug properly.

#### PACKAGING:

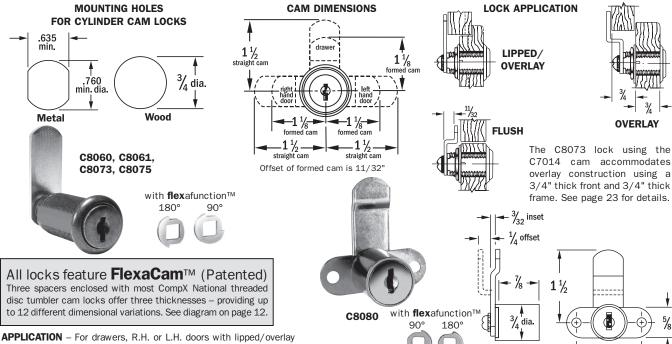
Packaged with SlamCAM, self-locking component, four spacers, washer and three mounting screws



View the SlamCAM video: compx.com/slamcam



### disc tumbler cylinder cam locks



**APPLICATION** – For drawers, R.H. or L.H. doors with lipped/overlay construction (straight cam) or flush construction (formed cam). For overlay application, the combined thickness of front and frame cannot exceed the cylinder length. Also see overlay detail at above right.

**OPERATION** – Choice of either 90° or 180° cam turn. Key removable in both locked and unlocked positions.

**KEYING** – Will key together with all other disc tumbler locks using D8785 key blank. See table for available keying. Master keying to E41A using D8783 key blank.

**PACKAGING** – Supplied with two keys, trim washer, spur washer (for wood), mounting nut, two cams and two stop washers. If flat washer (for metal) is needed, order C2015-2C separately. See pg. 22.

**APPLICATION** – For doors and drawers. Surface mounted.

Requires 3/4" diameter hole for cylinder

**OPERATION** – Choice of either 90° or 180° cam turn. Key removable in both locked and unlocked positions.

**KEYING** – Will key together with all other disc tumbler locks using D8785 key blank. See table for available keying. Master keying to E41A using D8783 key blank.

**PACKAGING** – Supplied with two keys, two mounting screws, two formed cams and two stop washers. Assembled for  $90^{\circ}$  cam turn.

			Maximum		Key C	nanges			Non MK
Part No.	Type of Mounting	Cylinder Length	Material Thickness	KA* Codes	KD	MKKD	Case Quantity	Reference Number	Key Blank
C8060-14A		1-3/4"	1-7/16"	10	200	200	25	M4-8060	D8785
C8060-3	]	1-3/4"	1-7/16"	6	200	200	25	M4-8060	D8785
C8060-4G	1	1-3/4"	1-7/16"	6	200	200	25	M4-8060	D8785
C8061-14A	1	2"	1-13/16"	6	200	200	25	M4-8061	D8785
C8061-3	1	2"	1-13/16"	6	200	200	25	M4-8061	D8785
C8061-4G	]	2"	1-13/16"	6	200	200	25	M4-8061	D8785
C8073-14A	Lipped/	1-3/16"	7/8"	10	200	200	25	M4-8073	D8785
C8073-3	Overlay or	1-3/16"	7/8"	6	200	200	25	M4-8073	D8785
C8073-4G	Flush	1-3/16"	7/8"	6	200	200	25	M4-8073	D8785
C8075-14A	]	1-7/16"	1-1/8"	6	200	200	25	M4-8075	D8785
C8075-3	1	1-7/16"	1-1/8"	6	200	200	25	M4-8075	D8785
C8075-4G	]	1-7/16"	1-1/8"	6	200	200	25	M4-8075	D8785
**C8080-14A	1	7/8"	7/8"	6	200	200	25	M4-8080	D8785
**C8080-3	1	7/8"	7/8"	6	200	200	25	M4-8080	D8785
**C8080-4G	1	7/8"	7/8"	6	200	200	25	M4-8080	D8785

#### All locks feature **flex**afunction™

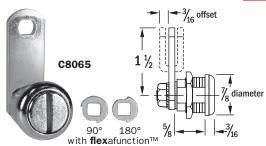
Stop washers provide for either 180° or 90° cam turn.

- \* Key Codes used: **6 Codes** – C346A, C390A, C413A, C415A, C420A and C642A.
- \* Key Codes used: 10 Codes - C205A, C267A, C346A, C361A, C390A, C413A, C415A, C420A, C441A and C642A.
- \*\* Not available with FlexaCam™

### screwdriver cam latch

**NEW!** 

NEW!



APPLICATION - For drawers or doors that do not require a key for locking.

**OPERATION** – **flex**afunction™ feature provides choice of 90° or 180° cam turn. Cams are double punched for flexability in mounting latch.

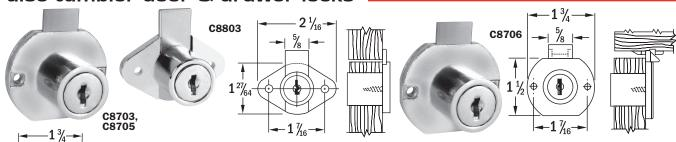
PACKAGING - Supplied with two cams, two stop washers, spur washer and mounting nut.

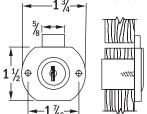
Part No.	Type of Mounting	Cylinder Length	Maximum Material Thickness	Case Quantity	Reference Number
* C8065-14A	Lipped, Overlay or Flush	5/8"	1/4"	25	M6-4540

<sup>\*</sup> Not available with FlexaCam™



### disc tumbler door & drawer locks





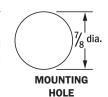
**APPLICATION** – For drawers and doors. Surface mounted. Requires 7/8" diameter hole for cylinder.

**OPERATION** – Key removable in both locked and unlocked positions except C8706.

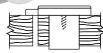
**KEYING** – Will key together with all other disc tumbler locks using D8785 key blank.

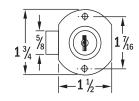
See table for available keying. Master keying to E41A using D8783 key blank.

**PACKAGING** – Supplied with two keys and mounting screws. C8706 furnished with strike. If trim ring is required, order C2017 separately. See page 22.









						Key Cl	nanges			Non MK
Part No.	Installation	Bolt Type	Cylinder Length	Bolt Travel	KA* Codes	KD	MKKD	Case Quantity	Reference Number	Key Blank
C8703-14A	Drawer	Dead	15/16"	11/32"	6	200	200	25	M4-6707-170	D8785
C8703-3	Drawer	Dead	15/16"	11/32"	6	200	200	25	M4-6707-170	D8785
C8703-4G	Drawer	Dead	15/16"	11/32"	6	200	200	25	M4-6707-170	D8785
C8704-14A	Door	Dead	15/16"	11/32"	6	200	200	25	M4-6707-172	D8785
C8704-3	Door	Dead	15/16"	11/32"	6	200	200	25	M4-6707-172	D8785
C8704-4G	Door	Dead	15/16"	11/32"	6	200	200	25	M4-6707-172	D8785
C8705-14A	Drawer	Dead	1-3/16"	11/32"	3	200	200	25	M4-6707-171	D8785
C8705-3	Drawer	Dead	1-3/16"	11/32"	3	200	200	25	M4-6707-171	D8785
C8705-4G	Drawer	Dead	1-3/16"	11/32"	3	200	l –	25	M4-6707-171	D8785
C8706-3	Drawer	Spring	15/16"	9/32"	3	200	l –	25	M4-6708-170	D8785
C8803-14A	Drawer	Dead	15/16"	11/32"	6	200	200	25	M4-8803-001	D8785
C8803-3	Drawer	Dead	15/16"	11/32"	6	200	200	25	M4-8803-001	D8785
C8803-4G	Drawer	Dead	15/16"	11/32"	6	200	200	25	M4-8803-001	D8785

<sup>\*</sup>Key Codes used: 3 Codes - C346A, C413A and C415A.

dia.

Additional 7/8" x 1/8"

deep dado for bar required

on inside of panel.

### disc tumbler gang lock



Cylinder is located near top of pedestal.



Saddle reverses for mortise application.



D8090

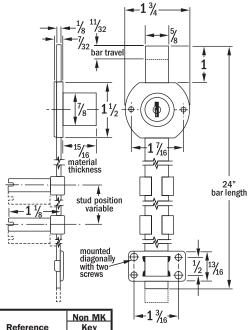
APPLICATION – For loand other multiple dra

**APPLICATION** – For locking drawers in desk pedestals and other multiple drawer applications. Requires 7/8" diameter hole for cylinder and dado for bar, measuring 7/8" x 1/8" deep on inside of panel.

**OPERATION** – Key removable in both locked and unlocked positions. Turning the key locks all drawers simultaneously (drawers must be in closed position). Bar moves studs into notch in drawer or slide, thus preventing drawer movement.

**KEYING** – Will key together with all other disc tumbler locks using D8785 key blank. See table for available keying. Master keying to E41A using D8783 key blank.

**PACKAGING** – Supplied with two keys, three locking studs, three stud slides, saddle and mounting screws. If trim ring is required, order C2017 separately. See page 22.



						Kev Cl	nanges			Non MK
Part No.	Installation	Bar Operation	Cylinder Length	Bar Travel	KA* Codes	KD	MKKD	Case Quantity	Reference Number	Key Blank
D8090-14A	Desk Pedestals or Similar Multi-Drawer Conditions		15/16"	11/32"	6	200	200	5	M4-6709-124	D8785
D8090-3		Dead Locking	15/16"	11/32"	6	200	_	5	M4-6709-124	D8785
D8090-4G		LOOKING	15/16"	11/32"	6	200		5	M4-6709-124	D8785

<sup>\*</sup>Key Codes used:



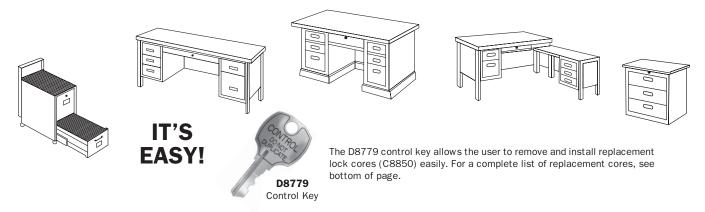
<sup>6</sup> Codes - C346A, C390A, C413A, C415A, C420A and C642A.

 $<sup>\,</sup>$  6 Codes – C346A, C390A, C413A, C415A, C420A and C642A.

### disc tumbler furniture locks

## REMOVACORE<sub>TM</sub>

Now an entire furniture locking system can be changed in a matter of minutes, not days, through flexible key control.





### plug core for furniture locks



Part No.	KA* Codes	KD Codes	Case Quantity	Key Blank
C8850-14A	20	200	25	D8783
C8850-3	20	200	25	D8783
C8850-19	20	200	25	D8783

\*Key Codes used: D003A, D054A, D071A, D084A, D091A, D177A, D233A, D256A, D284A, D313A, D346A, D362A, D390A, D413A, D415A,

D346A, D362A, D390A, D413A, D415A, D420A, D435A, D512A, D554A and D642A.

**APPLICATION** – One Plug Fits All for RemovaCore locks on furniture applications.

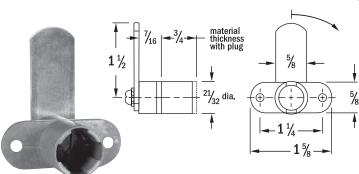
**OPERATION** – In all RemovaCore applications, key is removable in both locked and unlocked positions. D8779 control key is needed to remove and install lock cores (sold separately).

**KEYING** – All Cores are Master keyed to E13A. Will key together with all other disc tumbler locks using D8783 key blank, except C8051 and C8052. See table for available keying. KA to 20 changes, including all six standard disc tumbler codes.

PACKAGING - Supplied with two keys.



## THESE LOCKS ALL FEATURE REMOVACERET



#### **CAM LOCKS**

APPLICATION - For wood pedestals, door or drawer, R.H. or L.H. Surface Mounted. For flipper door use C7015 offset cam and C2003 strike. See pages 17 and 22.

OPERATION - Choice of 90° or 180° cam rotation, CCW to lock.

KEYING. - Order core plug separately, C8850, see pg. 15.

PACKAGING - Housing assembly supplied with two mounting screws and straight cam. Housings are unplated.



C8830 (90°) Cam Lock C8832 (180°) Cam Lock (shown)

Can also be used with pin cams. See page 17.

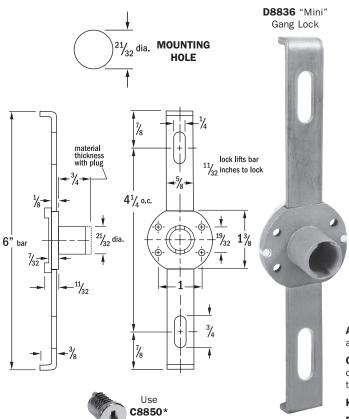


Use

Part No.	Description	Type of Installation	Cam Rotation	Lock Cylinder Length	Maximum Material Thickness	Case Quantity
C8830	Housing Assembly	Pedestal	90°	3/4"	3/4"	25
C8832	Housing Assembly	Pedestal	180°	3/4"	3/4"	25

<sup>\*</sup> See page 15 for keying options.

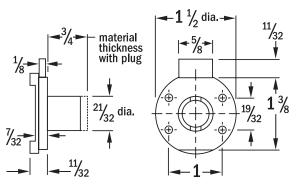
### SIDE MOUNTED TWO DRAWER "MINI" GANG LOCK



#### **DRAWER LOCK**



C8834 Drawer Lock



APPLICATION - Two drawer "Mini Gang" lock for desk or pedestals, and single locking drawer for desk or pedestals. Surface Mounted.

**OPERATION** – Key turn on the D8836 moves the 6" bar from above or below the plastic stops, which are mounted on drawer sides, thus preventing drawer movement. C8834 has a 11/32" bolt throw.

**KEYING** - Order core plug separately, C8850, see page 15.

PACKAGING - Housing assemblies supplied with four mounting screws and bolt. D8836 comes with two plastic stops and mounting screws. Housings are unplated.

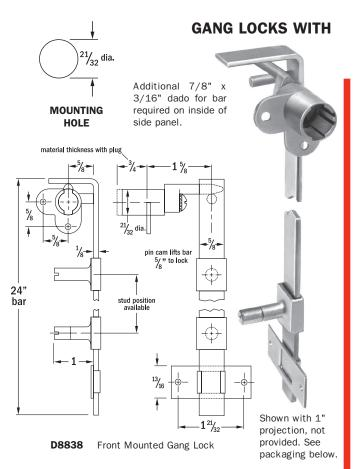
Part No.	Description	Type of Installation	Bar/Bolt Operation	Lock Cylinder Length	Bar/Bolt Travel	Case Quantity
C8834	Housing Assembly	Single Drawer	Dead	3/4"	11/32"	25
D8836	Housing Assembly	Desk Pedestals on two drawer applications	Dead Locking	3/4"	11/32"	10

<sup>\*</sup> See page 15 for keying options.

Core



### disc tumbler furniture locks

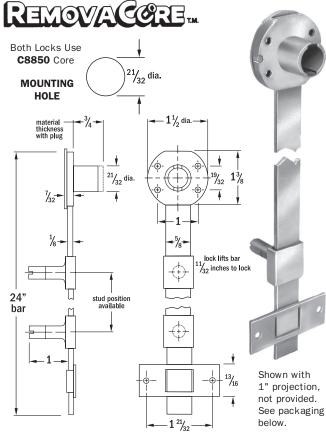


**APPLICATION** – For locking drawers in desk pedestals and other multiple drawer applications. Lock mounts in right corner. Can also be mounted for left corner application. Surface mounted. Requires 21/32" diameter hole for cylinder, and when required, a dado for bar, measuring 7/8" x 3/16" deep in inside of panel.

**OPERATION** – Turning the key locks all drawers simultaneously (drawers must be in closed position). Bar moves studs from above or below the plastic stops, which are mounted on drawer sides, thus preventing drawer movement.

**KEYING** – Order core plug separately, C8850, see page 15.

**PACKAGING** – Housing assembly supplied with three set screws for 1/2" projection, three slides, saddle, three plastic stops, and mounting screws. If 1" projection is required, order locking studs separately.



D8840 Side Mounted Gang Lock

**APPLICATION** – For locking drawers in desk pedestals and other multiple drawer applications. Lock mounts on inside of unit. Surface mounted. Requires 21/32" diameter hole for cylinder.

 ${\bf OPERATION}$  – Turning the key locks all drawers simultaneously (drawers must be in closed position). Bar moves studs from above or below the plastic stops, which are mounted on drawer sides, thus preventing drawer movement.

**KEYING** - Order core plug separately, C8850, see page 15.

**PACKAGING** – Housing assembly supplied with three set screws for 1/2" projection, three slides, saddle, three plastic stops, and mounting screws. If 1" projection is required, order locking studs separately.

Part No.	Description	Type of Installation	Bar Operation	Lock Cylinder Length	Bar Travel	Case Quantity
D8838	Housing Assembly	Desk Pedestal & Multi-	Dead Locking	3/4"	5/8"	5
D8840	Housing Assembly	Drawer applications	Dead Locking	3/4"	11/32"	5

### accessories

Part No.	Description	Dimensions	Material	Bag Quantity
C2018-19	Trim Ring	21/32" diameter	Plastic	25
C7015-2C	5/16" Offset Cam	1-1/16 to hook	Steel	25
C7020-2C	Pin Cam	1"	Die Cast	25
C7021-2C*	Pin Cam	1-1/2"	Die Cast	25
C7022-2C*	Pin Cam	1-7/8"	Die Cast	25

Note: Order by number of pieces, not by bag. Full bags only. Orders must be in multiples of 25 pieces.



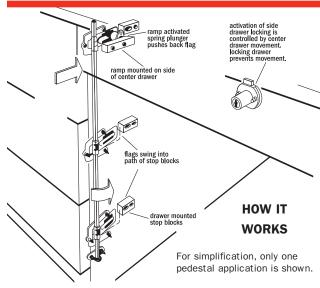


P5-1111-353

<sup>\*</sup> Will not work with D8838.

### disc tumbler central locking systems

For convenience, we have gathered together in one package all components, fasteners and installation guidelines to provide security for three typical wood office furniture applications.



#### **CENTER DRAWER LOCKING**

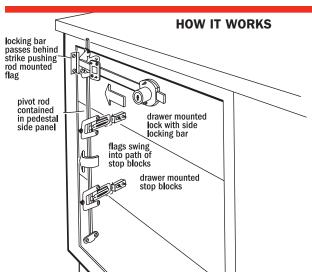
**APPLICATION** – For installing in wood desks with center drawer and up to six side drawers, three per pedestal. Drawer lock is installed in center drawer.

**OPERATION** – Movement of the center drawer operates the system. When center drawer is closed, the closing motion is transferred to the pedestals via mounted ramps. Flags are pivoted into the path of side drawer mounted stops preventing opening of side drawers.

**KEYING** – Will key together with all other disc tumbler locks using D8785 key blank. See table for available keying. Master keying to E41A using D8783 key blank

**PACKAGING** – Supplied with two keys and all components shown and necessary mounting screws. See installation sheet for complete parts listing.

Part No.	Bolt Type	Cylinder Length	Bolt Throw	KA* Codes	KD Changes	Case Quantity	Non MK Key Blank
D8950-3	Dead	15/16"	11/32"	1	100	5	D8785
D8950-4G	Dead	15/16"	11/32"	1	100	5	D8785



#### PEDESTAL LOCKING

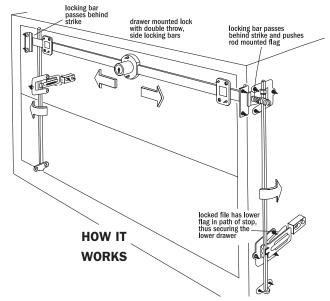
**APPLICATION** – For multiple drawer locking of wood desk pedestal only or mobile pedestal unit. Bar lock is installed in top drawer. For inside case width up to 15-1/2".

**OPERATION** – Locking the top drawer rotates rod with attached flags which pivot into path of drawer mounted stops preventing opening of lower drawers.

**KEYING** – Will key together with all other disc tumbler locks using D8785 key blank. See table for available keying. Master keying to E41A using D8783 key blank.

**PACKAGING** – Supplied with two keys and all components shown and necessary mounting screws. See installation sheet for complete parts listing.

Part No.	Bar Operation	Cylinder Length	Bolt Throw	KA* Codes	KD Changes	Case Quantity	Non MK Key Blank
D8951-3	Reversible	15/16"	11/32"	1	100	5	D8785
D8951-4G	Reversible	15/16"	11/32"	1	100	5	D8785



#### LATERAL FILE LOCKING

**APPLICATION** – For wood constructed two drawer lateral files with inside case width up to 42". Double throw bar is installed in top drawer.

**OPERATION** – Once current inventory is depleted, the D8952 will not include the "anti-tilt" components. The D8952 will only include components for central locking. If anti-tip is needed, consider the CompX Timberline System 400 for two-drawer lateral files. This permits only one drawer at a time to be opened. For more information on the System 400, refer to CompX Timberline STOCK LOCKS catalog page 6. D8952 does NOT include System 400.

 $\label{eq:KEYING} \textbf{WEYING} - \textbf{Will} \text{ key together with all other disc tumbler locks using D8785 key blank.}$  See table for available keying. Master keying to E41A using D8783 key blank.

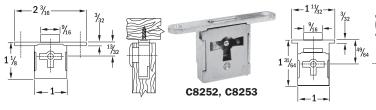
**PACKAGING** – Supplied with two keys and all components shown and necessary mounting screws. See installation sheet for complete parts listing.

							Non MK
Part No.	Bar Operation	Cylinder Length	Bolt Throw	KA* Codes	KD Changes	Case Ouantity	Key Blank
D-8952-3	Double	15/16"	11/32"	1	100	5	D8785
D8952-4G	throw	15/16"	11/32"	1	100	5	D8785

<sup>\*</sup>Key Codes used: 1 Code - C415A.



### furniture locks



APPLICATION - This group of locks is used primarily on furniture and other fine cabinetry. C8826 is surface mounted and requires hole for key entry, all other locks require full 11/32" x depth of lock. Additional mortising, required for lock selvedge plus hole for key entry.

**OPERATION** – Key removable in both locked and unlocked positions.

KEYING - Each lock furnished keyed alike.

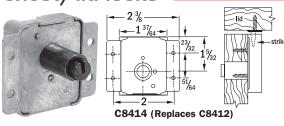
PACKAGING - Supplied with one key. All locks except C8826 are supplied with strikes. Key hole escutcheons are packed with C8207 and C8826.

		U	<u>†</u> †	olt throw		)
Part No.	Installation	Bolt Type	Bolt Travel	Case Quantity	Reference Number	Key Blank
C8207-3	R.H. Door, Drawer,	Dead	3/16"	25	N0-0274-001	D8890
C8252-3	Full Mortise	Dead	3/16"	25	N0-0252-001	D8890
C8253-3	L.H. Door, Full Mortise	Dead	3/16"	25	N0-0252-002	D8890
C8826-3	Door/Drawer,	Dead	21/64"	25	N0-0826-001	D8890

C8207

Surface Mounted

### chest/lid locks



APPLICATION - Lid locks for cedar chest application and other lid locking requirements. C8414 is surface mounted and requires a 9/16" diameter hole for cylinder. C8384 requires 11/32" wide x depth of lock full mortise plus mortise for selvedge plus hole for key entry.

**OPERATION** - Key removable in both locked and unlocked positions. C8414 has a safety feature requiring operation of pushbutton to lock or latch lid closed.

**KEYING** – Each lock furnished keyed alike.

PACKAGING - Supplied w/one key. Appropriate strikes & mounting screws supplied w/locks w/additional keyhole escutcheon furnished w/C8384.

-	•	8	C8384	7/64   V	-3/4	3 ½	3/32	*
ng								1

Part No.	Installations	Bolt Type	Cylinder Length	Bolt Travel	Case Quantity	Reference Number	Key Blank
C8384-3	Chest Lid, Full Mortise	Hook		5/16" .200" side shift	25	NO-0384-001 NO-8414-001	D8890
C8414-4G	Chest Lid, Surface Mounted	Internal, Engages Strike	7/8"	_	25		D8194

## **s** - keyless combination cam lock



**APPLICATION** – For drawers, R.H. or L.H. doors with flush or overlay construction, Requires 3/4" diameter mounting hole.

**OPERATION** – Can be operated using a combination or a key. Once unlocked, rotate the housing 90° clockwise to unlatch. Unlock using combination: turn wheels until correct combination appears in the combination windows. Press button and rotate clockwise to unlock. To lock scramble the wheels on the dial. Unlock using key: Insert key and rotate 90,° rotate housing to unlock. To lock, user must rotate the key 90° counter-clockwise to lock.

KEYING - Will key together with all other disc tumbler locks using D8770. Master keying is standard.

PACKAGING - D8030 supplied with two keys, mounting nut, 4-prong wood anchor, (1) 2" length straight cam, (1) 2" length with 7/32" offset cam. D8031 supplied with two keys, mounting nut, 4-prong wood anchor, (1) 2" length straight cam, (1) 2" length with 7/32" offset cam, (1) 2" length with 19/32" offset cam.

Case

Qty.

10

10

Kev

Blank

D8770

D8770

*NATIONAL* 

MKKD

Codes

60

60

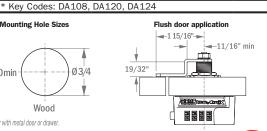
Recommended Hole Location for Door or Drawer Applications	
Drawer Application 1.420"	
1.420" Door Application	Note

	rioj obdobi Brizoo,							
Recommended	Recommended Mounting Hole Sizes							
-► .635 min								
Ø.76	0 min							
Note: Do not use sour washe	r with metal door or drawer.							

Part No.

D8030

D8031



MKKA

Codes<sup>3</sup>

3

3

Maximum

Material

Thickness

5/8"

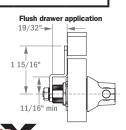
1 1/8'

Cylinder

Length

7/8"

1 3/8"



Master

Key

D8772

D8772

Plug Removal

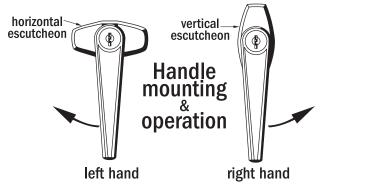
Key

D8771

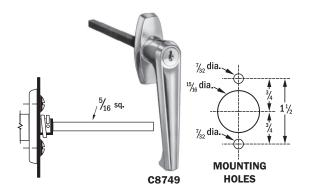
D8771

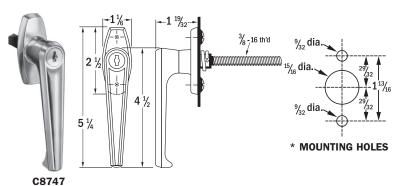
C8826

### disc tumbler handle locks







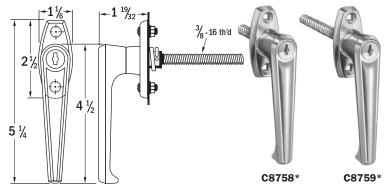


**APPLICATION** – For doors on metal lockers and cabinets. For R.H. doors, install with escutcheon vertical. For L.H. doors, install with escutcheon horizontal. See above drawings. Choice of spindle lengths and mounting. Spindles accept both C8756 latch plate and C8757 tongue except C8747 which has 8-32 tapped end hole and C8749 which will accept only the C8757 tongue. Spindles can be cut to fit special requirements.

**OPERATION** – Key removable in both locked and unlocked positions.

**KEYING** – Will key together with all other disc tumbler locks using D8785 key blank. See table for available keying.

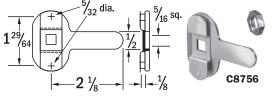
 $\mbox{\bf PACKAGING}$  – Supplied with two keys (except C8755) and mounting hardware.

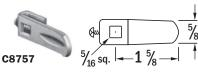


Part No.	Type of Mounting	Spindle Length	Direction of Turn to Open	KA* Codes	Key Changes KD	Case Quantity	Reference Number	Non MK Key Blank
C8747-26D		1" **	90° c/cw	1	200	10	M4-0428-420	D8785
C8749-26D		4" †	90° c/cw	1	200	10	M4-0428-293	D8785
C8751-26D	Rear	1"	90° c/cw	3	200	10	M4-0428-620	D8785
C8754-26D		3"	90° c/cw	3	200	10	M4-0428-684	D8785
C8755-26D††		3"	90° c/cw	_	_	10	M6-0429-684	
C8758-26D	Through the	1"	90° c/cw	3	200	10	M4-0294-620	D8785
C8759-26D	Escutcheon	3"	90° c/cw	3	200	10	M4-0294-684	D8785

<sup>\*</sup>Key Codes used: 1 Code - C415A.









#### LATCH PLATE & TONGUE FOR ABOVE HANDLE LOCKS

Part No.	Description	Method of Attachment to Spindle	Case Quantity	Reference Number
C8756-2C	3 Point Latch Plate with Tongue, Used with Locking Bars	Hex Nuts with Lock Washers Threaded on Spindle	25	M3-6931-001
C8757-2C	Single Point Latch Tongue	Side Mounted Set Screw	25	H2-0082-003

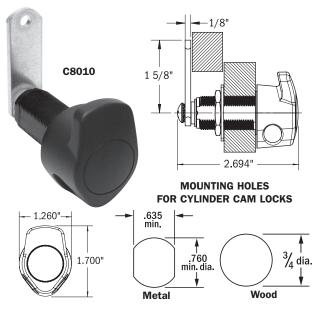


<sup>3</sup> Codes - C413A, C415A and C420A.

<sup>\*\*</sup>5/16" sq. spindle w/ 8-32 tapped end hole.

<sup>†5/16&</sup>quot; sq. spindle ††Non-Locking Handle.

### new! padlockable cam lock



The C8010 can accept padlocks with shackle up to 3/8" in diameter (5/16" shackle is recommended).

 $\begin{tabular}{ll} \bf APPLICATION - For cabinet doors or drawers, lockers, anywhere padlocks are used. For overlay application, the combined thickness of front and frame cannot exceed the cylinder length. \\ \end{tabular}$ 

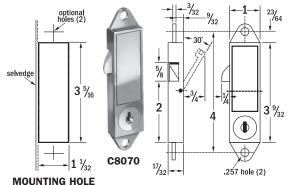
**OPERATION** – Choice of either 90° clockwise or counterclockwise using rotation stop.

**PACKAGING** – Supplied with FlexaCam spacers, mounting plate for wood installation, one cam, detent washer, one rotation stop and mounting hardware. **Padlock NOT included.** 

Part No.	Type of Mounting	Cylinder Length	Maximum Material Thickness	Case Quantity
C8010-14A (bright nickel)	Lipped/ Overlay or	1-7/16"	1-1/8"	10
C8010-15 (brushed satin nickel)		1-7/16"	1-1/8"	10
C8010-18 (matte black)	Flush	1-7/16"	1-1/8"	10



### disc tumbler circuit breaker cabinet locks



**APPLICATION** – For right handed metal doors of electrical circuit breaker cabinets.

**OPERATION** – Key removable in both locked and unlocked positions. Push plate operates spring bolt. Unlocked, push plate acts as spring latch.

KEYING - Supplied keyed alike only to B135A.

PACKAGING - Supplied with two keys; no mounting hardware.

Part No.	Type of Mounting	Bolt Type	Bolt Travel	Case Quantity	Reference Number	Key Blank
C8070-2C*	R.H. Door	Spring Pivot	7/32"	10	M4-0226-001	D8786

<sup>\*</sup>Aluminum Enamel Finish.

### garage door locking mechanism

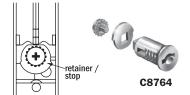


**APPLICATION** – For mounting on sectional over head doors. Factory assembled for R.H. mounting. Mechanism installs at right side of door (inside garage) to lock into track. Handle can replace Overhead Door locking handles. Mechanism can be reversed for L.H. application.

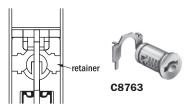
**PACKAGING** – Furnished with mounting screws.

Part No.	Installation	Operation	Key	Case	Reference Number	Key Blank
rait No.	Ilistaliation	Operation	Cilaliges	Qualitity	Reference Number	Dialik
C8797-2C	Inside door near track	Sliding bolt locks into track	-	5	M6-0492-001	_

### cooler locking handle replacement plugs







**APPLICATION** – C8762 and C8763 replacement plugs are for earlier models of C8765 locking handles (National Lock 59-1105 series of handles).

**OPERATION** – Key removable in both locked and unlocked positions.

**KEYING** – Keyed alike to XC-3.

**PACKAGING** – C8762 and C8763 plugs supplied with two keys and specific retainer. C8764 plug supplied with two keys, retainer/stop and screw.

Part No.	Installation	Case Quantity	Key Blank
C8764-26	Current C8765 Handles	25	D8780
C8763-26	N.L. 59-1105 Handles	25	D8780
C8762-26	Early Models, N.L. 59-1105 Handles	25	D8780

### double drawer strike



Part No.	Description	Qty. per bag
C500SP	Designed to lock file and box drawers when no other locking points are available.	25

### strikes, escutcheon, flat washer

Our most popular strikes are offered in two finishes. They are furnished with screws finished to match the strike.



C2001



C2002



C2003



C2004



C2005



C2006



C2007



Ornamental
escutcheon

C2008 for furniture.
Supplied with
mounting pins.





#### C2014 NEW!

Cam lock mounting plate with single mounting screw hole



C2015

Flat washer used to convert 3/4" diameter holes in steel fronts to a double "D" hole for installing cam locks. Spot weld to backside of hole.



Mounting plate for cylinder cam locks, screw mounted. Used where spur washer will not embed into hard surface. Packed 25 pcs. per bag.





7/8" diameter trim ring to be used to cover ragged edges around bored mounting holes.

Part No.	Description	Overall Dimensions	Quantity Per Bag
C2001-14A	Formed strike, no bolt hole	1-3/4" x 1/2" with	25
C2001-3		3/16" form	25
C2002-14A	Formed strike, no bolt hole	1-3/4" x 1/2" with	25
C2002-3	countersunk holes reversed	3/16" form	25
C2003-14A	Flat strike with rounded ends,	1-15/16" x 3/8"	25
C2003-3	3/4" x 7/32" bolt hole		25
C2004-14A	Flat strike with square ends,	2-5/32" x 1/2"	25
C2004-3	7/8" x 17/64" bolt hole		25
C2005-14A	Flat strike, no bolt hole	1-15/16" x 3/8"	25
C2005-3			25
C2006-14A	Flat strike with sq. ends and 15/16" x 1/4" tongue,	2" x 3/4"	25
C2006-3	15/16" x 1/4" hole		25
C2007-14A	Flat strike with rounded ends,	2-5/32" x 1/2"	25
C2007-3	1-1/16" x 17/64" bolt hole		25
C2008-3	Key hole escutcheon	1" Diameter	50
C2009-14A	Die-cast strike with countersunk holes	1-3/4" x 1/2"	25
C2014-2C	NEW! Cam lock mounting plate	1.39" x 1.25"	25
C2015-2C	Flat washer for cam locks	1-1/8" Diameter	25
C2016-2C	Mounting plate for cam locks. Screw mounted, use No. 8 screws, not furnished.	2-3/16" x 1-1/4"	25
C2017-14A	Trim ring for all locks with	7/8" Diameter	25
C2017-26D	a 7/8" mounting hole.		25
C2017-3			25
C2017-4			25
C2017-4G			25

Note: Order by number of pieces, not by bag. Full bags only.

Orders must be in multiples of 25 or 50 pieces.

### heavy-duty cam for mailbox locks



Part No.	Description	Overall length	Offset	Cam Thickness	Qty. per bag
C7120	Heavy-duty cam designed for use exclusively with C9100 and C9200 postal locks317" mounting hole.	2-1/4"	1/4"	3/16"	5

### disc tumbler reversible key cam locks



Lock furnished with straight cam assembled.



FLUSH

**APPLICATION** – For drawers, R.H. or L.H. doors with overlay (straight cam) or flush (formed cam) construction. For overlay application, the combined thickness of front and frame cannot exceed the 7/8" cylinder length. See page 12 for mounting hole detail.

**OPERATION** – 90° cam turn. Key removable in both locked and unlocked positions.

**KEYING** – Reversible key operation. Keyed to SK Series; does not key with other disc tumbler locks in this catalog. See table for available keying.

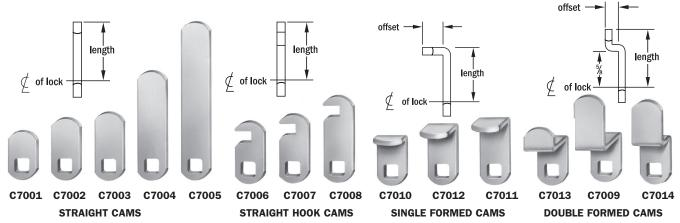
**PACKAGING** – Supplied with two keys, spur washer (for wood), mounting nut and two cams. If flat washer (for metal) is needed, order C2015-2C separately. See above.

Part No.	Type of Mounting	Cylinder Length	Maximum Material Thickness	KA* Codes	Key Changes KD	Case Quantity	Reference Number	Key Blank
* C8062-14A	Overlay or Flush	7/8"	9/16"	1 SK1	100	25	M4-0300	D8777

<sup>\*</sup> Not available with FlexaCam<sup>™</sup>



### disc tumbler cams



.284" mounting hole for all disc tumbler cams

Cams are .095" thick and .625" wide.

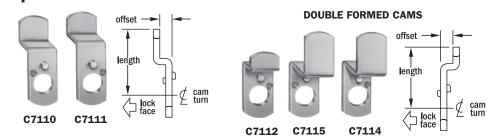
Selection of cams that permit adaption of disc tumbler cylinder cam locks to meet nearly every application need.

Hook Cams and Double Formed Cams can be reversed when required.

Part No.	Description	Length	Quantity Per Bag	Part No.	Description	Length	Offset	Quantity Per Bag
C7001-2C	Straight Cam	3/4"	25	C7008-2C	Straight Hook Cam	1-1/2"	_	25
C7002-2C	Straight Cam	1"	25	C7009-2C	Double Formed Cam	1-3/4"	1/2"	25
C7003-2C	Straight Cam	1-1/8"	25	C7010-2C	Single Formed Cam	5/8"	7/32"	25
C7004-2C	Straight Cam	2"	25	C7011-2C	Single Formed Cam	1-1/8"	7/16"	25
C7005-2C	Straight Cam	3"	25	C7012-2C	Single Formed Cam	1"	7/16"	25
C7006-2C	Straight Hook Cam	1"	25	C7013-2C	Double Formed Cam	1-1/8"	3/8"	25
C7007-2C	Straight Hook Cam	1-1/8"	25	C7014-2C*	Double Formed Cam	1-5/8"	5/16"	25

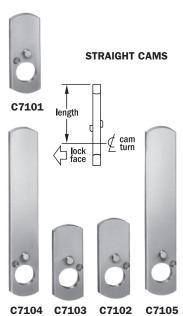
reversed when required. \*For overlay construction using 3/4" thick front and 3/4" thick frame material. Use with C8053 disc tumbler lock.

### pin tumbler cams



Cams for pin tumbler cylinder cam locks. All cams have dual function. See "Applications" column in table for details.

Cams are .095" thick and .625" wide.



C7112 C7115	C7114	√ face [	C7116	C7113	offset -	-
Applications: solid lines show locked position of cam	Position of shifter on back of lock	Part Number	Description	Length	Offset	Quantity Per Bag
		C7101-2C	Straight Cam	1-1/4"	_	20
	الما	C7104-2C	Straight Cam	3"	_	20
		C7110-2C	Double Formed Cam	1-1/4"	9/32"	20
		C7115-2C*	Double Formed Cam	1-5/8"	7/16"	20
right hand door drawer		C7102-2C	Straight Cam	1-1/4"	_	20
		C7103-2C	Straight Cam	1-1/8"	l –	20
	, ,	C7105-2C	Straight Cam	3"	_	20
	7500	C7111-2C	Double Formed Cam	1-1/4"	9/32"	20
		C7112-2C	Double Formed Cam	1-1/8"	1/4"	20
left hand door drawer		C7114-2C*	Double Formed Cam	1-5/8"	7/16"	20
right hand door (bottom edge)		C7113-2C*	Double Formed Cam	1-5/8"	7/16"	20
left hand door (bottom edger)		C7116-2C*	Double Formed Cam	1-5/8"	7/16"	20

<sup>\*</sup>For overlay construction using 3/4" thick front and 3/4" thick frame material. Use with C8102 pin tumbler locks.

**Note:** Order by number of pieces, not by bag. Full bags only. Orders must be in multiples of 25 or 20 pieces.

length

offset



### original pin tumbler key blanks

## IDENTIFYING KEY BLANKS

Blanks are listed with related actual size cross section.



Sight down the end of the blank to identify the cross section or profile.

#### PIN TUMBLER BLANKS

3 Pin Tumbler D4290 4 Pin Tumbler D4291 5 Pin Tumbler D4292 5 Pin Tumbler D4293

#### **4 PIN TUMBLER BLANKS**



#### **5 PIN TUMBLER BLANK**



Part No.	Description	Material	Carton Quantity	Reference Number
D4290	3 Pin Tumbler	Brass	50	M3-0679-111
D4291	4 Pin Tumbler	Brass	50	M3-0558-111
D4292	5 Pin Tumbler	Brass	50	M3-0676-111
D4293	5 Pin Tumbler	Brass	50	M3-0676-211
D4295	5 Pin Tumbler	Brass	50	M3-0600-111
D4296	4 Pin Tumbler (short)	Brass	50	M3-5655-111
D4297	4 Pin Tumbler (long)	Brass	50	M3-5450-212

### original disc tumbler key blanks

#### 4 DISC TUMBLER BLANKS



#### **5 DISC TUMBLER BLANKS**



#### **6 DISC TUMBLER BLANKS**



## 5 or 6 DISC TUMBLER REVERSIBLE KEY BLANKS







	1		1	1
Part No.	Description	Material	Carton Quantity	Reference Number
D87 <b>76</b>	5 Disc Tumbler Pass Key	Brass	50	P5-6613-301
D87 <b>77</b>	5 or 6 Disc Tumbler Pass Key	Brass	50	M5-0650-111
D87 <b>78</b>	5 or 6 Disc Tumbler Pass Key	Brass	50	M5-0650-906
D87 <b>80</b>	4 Disc Tumbler Pass Key	Brass	50	M5-0682-111
D87 <b>81</b>	4 Disc Tumbler Master Key	Brass	50	M5-0682-112
D87 <b>82</b>	4 Disc Tumbler Pass Key	Brass	50	M5-0688-111
D87 <b>90</b>	4 Disc Tumbler Pass Key	Brass	50	M5-0693-111
D87 <b>83</b>	5 Disc Tumbler Pass Key	Brass	50	M5-0680-111
D87 <b>84</b>	5 Disc Tumbler Master Key	Brass	50	M5-0680-112
D87 <b>85</b>	5 Disc Tumbler Pass Key	Brass	50	M5-0687-111
D87 <b>86</b>	5 Disc Tumbler Pass Key	Brass	50	M5-0691-111
D87 <b>87</b>	6 Disc Tumbler Pass Key	Brass	50	M5-0694-117
D87 <b>88</b>	6 Disc Tumbler Master Key	Brass	50	M5-0694-119
D87 <b>89</b>	6 Disc Tumbler Pass Key	Brass	50	M5-0694-115
D87 <b>91</b>	5 Disc Tumbler Pass Key	Brass	50	M5-0692-111
D87 <b>92</b>	5 Disc Tumbler Pass Key	Brass	50	M5-0695-114
D87 <b>93</b>	5 Disc Tumbler Pass Key	Brass	50	M5-0695-112
D87 <b>94</b>	5 Disc Tumbler Master Key	Brass	50	M5-0695-113
D87 <b>95</b>	6 Disc Tumbler Pass Key	Brass	50	M5-0694-113
D87 <b>96</b>	6 Disc Tumbler Pass Key	Brass	50	M5-0694-112
D87 <b>98</b>	6 Disc Tumbler Master Key	Brass	50	M5-0694-114

All Disc Tumbler Key Blanks, D8780 through D8798, are stamped with last two digits of part number to aid in identification. Example: D8788 is stamped "88".



## original lever tumbler key blanks | mail box key blanks

#### **FLAT LEVER TUMBLER BLANKS**



Part No.	Description	Material	Carton Quantity	Reference Number
D8194	Lever Tumbler (cut) – Flat	Steel	50	N1-8414-105
D8193	Lever Tumbler Blank – Flat	Steel	50	N1-0656-113









5 Pin Tumbler D4291

5 Pin Tumbler D4300

5 Pin Tumbler D4301

5 Pin Tumbler D4400

Part No.	Description	Material	Quantity
D4291	Use with C8710-C8735 mailbox locks	Brass	50/box
D4300°	Key Codes used: 1000PS-1999PS, 3000PS-3999PS	Brass	50/box
D4301**	Key Codes used: 2000PS-2999PS, 4000PS-4999PS	Brass	50/box
D4400	Use with C9300, C9400, C9500 mailbox locks	Brass	10/bag

### original master keys



Part No.	Description	Material	Reference Number
D4299	Pin Tumbler GM1 Master key	Brass	M3-0686-399
D8419	Lever Tumbler 5LM Flat Master key	Steel	N1-0651-399
D8799	Disc Tumbler E41A Master key	Brass	M5-0680-399
D8999	Disc Tumbler E13A Master key	Brass	M5-0680-399

### keys

#### FREEZER LOCK KEYS

WARDED BARREL KEY









Part No.	Description	Material	Carton Quantity	Reference Number
D8590	Freezer Lock Key Wrench - Cross Shape	Die Cast	50	N5-0811-001
D8591	Freezer Lock Key Wrench – Pentagon Shape	Die Cast	50	N5-0812-001
D8890	Warded Barrel Key	Die Cast	50	M5-0689-102

## key code books

#### **D8001** Pin Tumbler Key Codes

Includes the most popular National key codes: GM1 series, GM2 series, GM2A series, GM300 series, GM600 series and GM700 series.





#### **D8002 Disc Tumbler and Lever Tumbler Key Codes**

Includes the most popular National key codes: standard 4 tumbler series, standard 5 tumbler series, standard 6 tumbler series, 5 tumbler prefix RD series, 5 tumbler prefix GF series, 5 tumbler prefix SK and KS series, 6 tumbler prefix SK and KS series and 5 lever tumbler series 8LLT.

### keying kits









#### V70P-1 Pin Tumbler Keying Kit - Includes:

100 Pcs. ea. 1, 2, 3 and 4 Drivers.

100 Pcs. ea. 0, 1, 2, 3, 4, 5, 6, 7, 8 and 9 Tumblers.

250 Pcs. Tumbler Springs

100 Pcs. Tumbler Retainers

 $50\ \text{Pcs.}$  ea. C3735 and C3738 Plug Retainers.

#### V70P-2 Pin Tumbler Master Keying Kit – Includes:

100 Pcs. ea. 2, 3, 4, 5, 6, 7, 8 and 9 Master Drivers.

#### V71D-3 Disc Tumbler Keying Kit - Includes:

100 Pcs. ea. 00, 22, 44 and 66 Tumblers.

250 Pcs. Tumbler Springs.

#### **V71D-4 Disc Tumbler Master Keying Kit** – Includes:

100 Pcs. ea. 02, 04, 06, 20, 24, 26, 40, 42, 46, 60, 62 and 64 Tumblers.

250 Pcs. Tumbler Springs.

### keying kit replacement parts



**DISC TUMBLER KEYING KIT** REPLACEMENT **PARTS** 







C6797

Part No.	Description	Identifying Color	Quantity Per Bag	Part No.	Description	Quantity Per Bag
C3730	#1 Driver	Blue	250	D6676	5 Pin Tumbler Depth	1 Set
C3731	#2 Driver	Slate Gray	250		Keys – Set of 10 Keys	
C3732	#3 Driver	Copper	250	D6680	5 Disc Tumbler Depth	1 Set
C3733	#4 Driver	Violet	250		Keys – Set of 4 Keys	
C3735	Plug Retainer	_	100	D6682	4 Disc Tumbler Depth	1 Set
C3736	Tumbler Retainer	_	100		Keys – Set of 4 Keys	
C3737	Tumbler Spring	_	500	D6686	4 Pin Tumbler Depth	1 Set
C3738	Plug Retainer	_	100		Keys – Set of 10 Keys	
C3740	#2 Master Driver	Violet	250	C6782	#00 Tumbler	250
C3741	#3 Master Driver	Red	250	C6783	#22 Tumbler	250
C3742	#4 Master Driver	Blue	250	C6784	#44 Tumbler	250
C3743	#5 Master Driver	Fuchsia	250	C6785	#66 Tumbler	250
C3744	#6 Master Driver	Slate Gray	250	C6786	#02 Tumbler	250
C3745	#7 Master Driver	Brass	250	C6787	#04 Tumbler	250
C3746	#8 Master Driver	Copper	250	C6788	#06 Tumbler	250
C3747	#9 Master Driver	Brown	250	C6789	#20 Tumbler	250
C3750	#0 Tumbler	Silver	250	C6790	#24 Tumbler	250
C3751	#1 Tumbler	Black	250	C6791	#26 Tumbler	250
C3752	#2 Tumbler	Violet	250	C6792	#40 Tumbler	250
C3753	#3 Tumbler	Red	250	C6793	#42 Tumbler	250
C3754	#4 Tumbler	Blue	250	C6794	#46 Tumbler	250
C3755	#5 Tumbler	Fuchsia	250	C6795	#60 Tumbler	250
C3756	#6 Tumbler	Slate Gray	250	C6796	#62 Tumbler	250
C3757	#7 Tumbler	Brass	250	C6797	#64 Tumbler	250
C3758	#8 Tumbler	Copper	250	C6798	Tumbler Spring	500
C3759	#9 Tumbler	Brown	250			

### display boards

#### CAM LOCKS Pin Tumbler



V69B-1 Board

V69B-1 Board displays C8101, C8102, C8103, C8106, C8108, C8109 and C8183 (C8188), with "The Advantage Plus" feature.

#### MAIL BOX LOCKS Multi-Cam-Pin Tumbler



V69B-4 Board

V69B-4 Board displays the popular C8730 and C8735 mail box locks; each having a selection of five cams to meet specific mounting requirements.

#### HANDLE LOCKS Disc Tumbler



V69B-7 Board

V69B-7 Board displays C8747, C8751 and C8759 representing a selection of handle locks. Also displayed are C8756 and C8757 latch plate and tongue.

#### **FURNITURE LOCKS**



#### V69B-10 Board

V69B-10 Board displays C8384 and C8414 lid locks. Other locks displayed include C8207, C8252 and C8826, along with furnished strikes and escutcheons.

### DOOR & DRAWER LOCKS Pin Tumbler



V69B-2 Board

V69B-2 Board displays pin tumbler door and drawer locks with "The Advantage Plus" feature, C8163, C8173 and C8178. Also shown, C8131, C8133 and C8139; along with furnished strikes.

#### SLIDING DOOR LOCKS-SPECIAL USE LOCKS



V69B-5 Board

V69B-5 Board displays C8043, C8140 and C8142 sliding door locks. Also includes C8154 knob lock, C8150 file cabinet lock, C8070 panel lock, and C8065 screwdriver Cam Latch.

## CAM ASSORTMENT Pin Tumbler - Disc Tumbler STRIKES



#### V69B-8 Board

V69B-8 Board displays all the available cams for both disc tumbler and pin tumbler cylinder cam locks. Also displayed are examples of available strikes, flat washer and barrel key escutcheon.

### FURNITURE LOCKS Small Diameter Disc Tumbler



#### V69B-12 Board

V69B-12 Board displays disc tumbler RemovaCore locks D8840, D8836, D8838, C8834, C8830 and C8850 plug core.

#### MAIL BOX LOCKS Pin Tumbler



#### V69B-3 Board

V69B-3 Board displays pin tumbler mail box locks, C8710 thru C8726. 17 locks total.

#### CAM LOCKS Disc Tumbler



#### V69B-6 Board

V69B-6 Board displays disc tumbler cam locks C8051 thru C8055, with reference to C8073 and C8075 **flex**afunction locks. C8060 and C8080 with **flex**afunction feature. Also shown is C8062.

### MAIL BOX LOCKS Pin Tumbler

### New!



#### V69B-9 Board

V69B-9 Board displays pin tumbler mail box locks for USPS specification USPS-L-1172C: C9100 and C9200 (and cam C7120), and postal locks for non-USPS delivered sites C9300, C9400 and C9500.

### DRAWER & DOOR LOCKS Disc Tumbler



#### V69B-13 Board

V69B-13 Board displays samples of C8703 thru C8706 locks; C8803, D8090 gang lock and C8701 lock with reference to C8137 pin tumbler lock.









#### **MAIN OFFICE - FACTORY**

REGISTERED TO ISO 9001: 2015 CERTIFICATE NO. 10000456 QM15

PO Box 200 Mauldin, SC 29662 PH: 864-297-6655 FAX: 864-297-9987

compx.com

#### **WESTERN DISTRIBUTION CENTER**

9370 Buffalo Avenue, Unit 104 Rancho Cucamonga, CA 91730

PH: 909-476-7933 FAX: 909-476-8553

### **39th Edition**

Reorder #: F2644-001 September 2020 Printed in the USA

Copyright 2020 © CompX Security Products



COMPX NATIONAL REGISTERED TO ISO 9001: 2015 CERTIFICATE NO. 10000456 QM15

