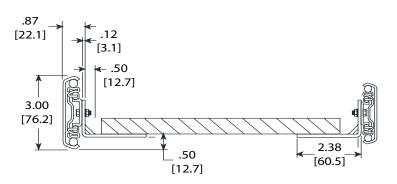


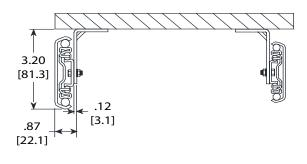
ACCESSORY PLATFORM BRACKET KITS

APPLICATIONS: Used to install platform-mounted pantry pullouts, shelving units, or storage trays for tools, luggage, and equipment.

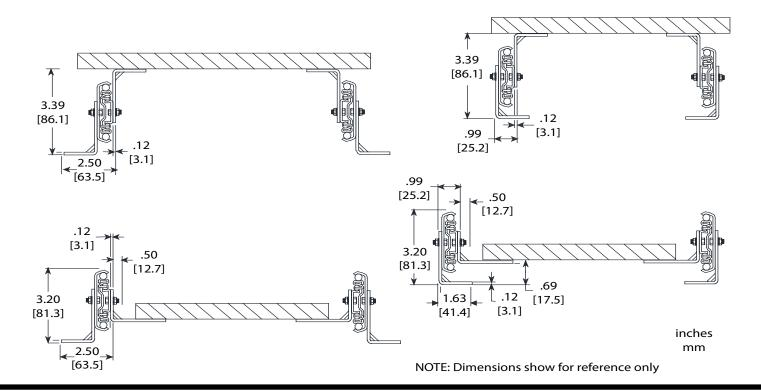
Facilitates platform mounting of models 9301E, 9307E, and 9308E. Brackets provide 4 bottom and 2 side mount options.

Side -Mount **Slide Mounts to Side of Cabinet**





Bottom - Mount Bracket Mounts to Top or Bottom of Cabinet



Finish Bright electro-zinc (C) only

Drawers up to 22" [559 mm] wide Load

600 lbs. [272 kg] per pair* Rating

Drawers up to 42" [1067 mm] wide

420 lbs. [190 kg] per pair**

1/4" X 5/8" [6.4 mm X 15.9 mm] hex head screw, Hardware

1/4" [6.4 mm] hex head nuts and lock washers

Features Unhanded bracket design

Bracket 12.00" [304.8 mm]

16.00" [406.4 mm] Lengths 22.00" [558.8 mm]

28.00" [711.2 mm]

Height Slide only: 3.00" [76.2 mm]

> Slide and bracket depending upon bracket configuration:

3.00" [76.2 mm] 3.20" [81.3 mm]

3.39" [86.1 mm]

NOTE: Dimensions shown for reference only

Bracket Information 2

The unhanded bracket allows for 6 platform mounting combinations: 4 bottom mount and 2 side mount options.

In order to minimize inventory requirements, four bracket lengths have been designed to be used either individually or in combination to accommodate all slide lengths.

Slide Lengths

12" through 32"

1 kit to side mount, 2 kits to bottom mount.

34" through 36"

2 kits (same part number) required for side mount,

4 kits (same part number) for bottom mount.

40" 42", 48", 54" and 60"

2 kits (different part numbers) to side mount,

4 kits (2 different part numbers) to bottom mount.

To determine the number of bracket kits required for each slide length, refer to the chart at the right.

Example:

To side mount model C9301-E48, order:

1 of kit part number 4180-0471-XE, and

1 of kit part number 4180-0474-XE.

To bottom mount model C9301-E48, order:

2 of kit part number 4180-0471-XE, and

2 of kit part number 4180-0474-XE.

9301E Accessory Bracket Kits								
Bracket Kit Part Number	12" Bracket 4180-0471-XE		16" Bracket 4180-0472-XE		22" Bracket 4180-0473-XE		28" Bracket 4180-0474-XE	
Slide Part Number	Side Mount	Bottom Mount	Side Mount	Bottom Mount	Side Mount	Bottom Mount	Side Mount	Bottom Mount
C 9301-E12	1	2						
C 9301-E14	1	2						
C9301-E16			1	2				
C 9301-E18			1	2				
C 9301-E20			1	2				
C 9301-E22					1	2		
C 9301-E24					1	2		
C 9301-E26					1	2		
C 9301-E28							1	2
C 9301-E30							1	2
C 9301-E32							1	2
C 9301-E34	2	4						
C 9301-E36	2	4						
C 9301-E40	1	2			1	2		
C 9301-E42	1	2			1	2		
C 9301-E48	1	2					1	2
C 9301-E54					1	2	1	2
C 9301-E60					1	2	1	2

Bracket Kit Ordering Instructions

Complete your order for model 9301E accessory bracket kits by specifying the following:

Example: Kits needed for 1 pair, C9301-E48, bottom mounted.

2 Each 4180-0471-XE 2 Each 4180-0474-XE

Total Bracket Kits Required - Bracket Kit Part Numbers —

Packaging

Each accessory bracket kit contains hardware to mount brackets to the slides. Kit includes two brackets, four 1/4" hex head screws, four 1/4" hex head nuts, and lock washers packaged in a polybag. Customer supplies hardware to mount brackets to base and/or platform/drawer.

Bracket kits are packaged 4 each per box.

Specifications

Brackets: Cold rolled steel RoHs Compliant.

Note: Specifications, materials, prices, terms, and delivery

are subject to change without notice.

Accuride

ACCURIDE INTERNATIONAL INC.

12311 Shoemaker Avenue Santa Fe Springs, CA 90670 TEL (562) 903-0200

FAX (562) 903-0208 www.accuride.com

Manufacturing, Engineering, and Sales

United States • Germany • Japan • Mexico • United Kingdom • China